# igsa Sport

Term 2 2025 Netball Conveners'

### **Risk Warning**

### (Under Section 5M of Civil Liability Act 2002) On Behalf of IGSA and participating IGSA Member Schools listed below:

Abbotsleigh Ascham School Brigidine College Canberra Girls Grammar Danebank School Frensham Kambala Kincoppal-Rose Bay Loreto Kirribilli Loreto Normanhurst Meriden School MLC School Monte Sant' Angelo Mount St Benedict NEGS OLMC Parramatta PLC Armidale PLC Sydney Pymble Ladies' College Queenwood Ravenswood Roseville College Santa Sabina College SCEGGS Darlinghurst Stella Maris College St Catherine's School St Patrick's College St Scholastica's College St Vincent's College Tangara School Tara Wenona

### **Sporting Activities 2025**

The Association of Heads of Independent Girls' Schools NSW trading as Independent Girls' Schools Association (**IGSA**) and its members' schools organises many individual and team sporting activities during the course of a year. Some of these are organised with IGSA Sport, a sub-committee of the Association of Heads of Independent Girls' Schools NSW (AHIGS), now trading as IGSA. Students participating in these sporting activities take part in practice and in competitions.

IGSA and its members' schools expect students to take responsibility for their own safety by wearing compulsory safety equipment, by thinking carefully about the use of safety equipment that is highly recommended and by behaving in a safe and responsible manner towards team members, opponents, spectators, officials, property and grounds.

IGSA and its members' schools Sport also expect parents, spectators and other participants to behave in a safe and responsible manner, to comply with the Codes of Conduct and to set a good example for the girls.

While IGSA and its members' schools take measures to make the sporting activities as safe as reasonably possible for participants, there is a risk that students can be injured and suffer loss (including financial loss) and damage as a result of their participation in these sporting activities, whether at training or in actual events.

Such injury can occur while the student is engaging in or watching a sporting activity, or travelling to and from the event. The injury may result from a student's actions, the actions of others, the state of the premises or equipment failure.

On some occasions, an injury can be serious (such as torn ligaments, dislocations, back injuries, concussion or broken bones). In very rare cases an injury can be life threatening or result in permanent disability. If a student has a pre-existing injury, participating in a sporting activity could result in an exacerbation of that injury.

Students could also suffer loss as a result of their personal property being lost, stolen, damaged or destroyed.

It is the responsibility of IGSA members' schools to ensure that all staff and volunteers undertaking duties at any IGSA Sport event have the required "Working with Children" clearance.

### Table of Contents

Important Contacts	4
Welcome Netball Conveners	5
IGSA Sport Netball Convener Statement of Services	6
IGSA Sport Netball Dates and Committee	7
2025 Term 2 IGSA Sport Netball Rules & Guidelines	8
Player registrations	8
Legal Playing Up Rules	9
IGSA Sport Summary Code of Conduct For Inter-School Sport	10
Forfeits	11
Point Scores & What Happens with Matches Cancelled Due to Venue Closure	11
Match sheets	12
Payment Information - Conveners	12
Payment Information - Umpires & Referees	13
2025 IGSA Sport Term 2 Netball Match Rules	14
Playing Saturdays	14
Match times	14
Number of players	14
Late Players	14
Safety	14
Equipment	14
Match Rules	14
Uniforms	15
Umpires	15
Semi and Finals	15
Mercy Guidelines for Netball	16
2025 Term 2 Netball Venues	17
Venue Closure Procedure and Guidelines	18
General Guidelines	18
IGSA Sport Hot Weather Guidelines	19
SMA Guidelines	19
IGSA Sport Air Quality Guidelines	20
Cancellation by the IGSA Sport office	21
Venue Conveners Checklist	22
Play by the Rules - Maintaining Appropriate Boundaries	24
IGSA Sport Incident Report	29
Accident & Insurance Information	37
Procedure for the Management of Critical Incidents for IGSA Sport Venue Conveners	39
IGSA Sport Accident / Injury Report Form	41
IGSA Sport Possible Concussion or Head Injury Notification Form	55
Round Summary Sheets, Venue Convener Declaration & Risk Assessment & Inspection Checklist	59
Entering results and attendance in Spawtz	89
Logging into Spawtz	89
How to add scores to Fixtures	90
How to mark attendance	93
Spare Match (Sign On) Sheets	97
Spare Umpire Forms	107
Convener's Game Sheet Record	137

### Important Contacts

### **IGSA Sport Venue Closure:**

The open or closed status of a venue can be checked by accessing the:

IGSA Sport competition website: https://igsasport.spawtz.com

### **IGSA Sport Staff**

Matt Mulroney Mobile: 0493 092 881 IGSA Director of Sport Email: mmulroney@igsa.nsw.edu.au

Kate Howitt Mobile: 0412 097 811 IGSA Director of Sport Email: khowitt@igsa.nsw.edu.au

### **General email**

(sports results and queries)

info@igsa.nsw.edu.au

Please use above general email for	Laura Joseph / Jenny Walton	or any administration staff.

### **IGSA Office:**

Hours of Operation:	Monday – Friday, 8.00am – 4.00pm
	Phone: 02 9888 9477
Address:	LG1, 56 Delhi Rd, North Ryde, 2113

## igsa Sport

### Welcome Netball Conveners

### Dear Netball Convener

Thank you for convening for the IGSA Sport netball competition. Please read the enclosed information carefully so that you are aware of your duties and the requirements of your position.

This handbook will help you by:

- 1. Outlining the duties of a Venue Convener.
- 2. Providing information on who you can use as an umpire and what requirements they must meet BEFORE umpiring.
- 3. Providing you with information about IGSA Sport netball rules and guidelines.
- 4. Providing guidelines on how to deal with accidents and injuries.
- 5. Helping you deal with unacceptable behaviour from spectators and students.
- 6. Advising on what to do when a venue appears unsafe for play wet weather, air quality, heat etc.
- 7. Providing contact details so that you can call someone when you're unsure of what to do.
- 8. Enclosing copies of all the forms you will need to do fulfil the services required..

As you can see, the Conveners' Handbook is very important. You will need to have it with you at the venue each Saturday together with the grade and venue draw.

It is compulsory for all conveners to complete the online conveners' seminar and quiz (<u>https://form.jotform.com/232328853832056</u>) at least once each calendar year.

I hope your role as an IGSA Sport Venue Convener is a positive and enjoyable experience. Please feel free to contact me, especially on Saturday mornings, if you have any questions.

Thank you and good luck.

Kate Howitt

Kate Howitt IGSA Director of Sport Mobile: 0412 097 811

### IGSA Sport Netball Convener Statement of Services

The IGSA Sport Netball Venue Convener is responsible for the overall conduct of the match, for ensuring that risk assessment and safety procedures are observed and that rules, regulations and guidelines related to netball are adhered to. To this end, the Convener should be familiar with the IGSA Sport Code of Conduct, the IGSA Harassment Policy, the Netball Conveners' Handbook and with the basic principles of first aid.

Specifically, the services required include:

- Having the Conveners' Handbook with you at all times and apply it as and when required with respect to specific issues that may arise and the overall conduct of the match.
- In the event of wet weather, lightning, thunder, extreme heat etc, follow the procedure outlined in the Conveners' Handbook (see the venue closure page).
- **Prior to the first match**, completing the Safety & Risk Assessment Inspection Checklist for IGSA Sport Sporting Venues. If in doubt, contact the IGSA Sport staff.
- Ensuring that the venue is set up in a manner appropriate for play.
- Ensuring that ice packs and a first aid kit are available at the venue.
- In order that Conveners take responsibility in working with IGSA to ensure officials have the required Working with Children checks, the following will apply:
  - The convener must read the updated handbook.
  - The convener must complete the updated seminar at least once per year.
  - The convener must sign the venue convener declaration to confirm that there are no officials who are not on the approved list of officials supplied by the IGSA office.
  - If there is an unapproved substitute official then the match will not go ahead and matches at the venue will be cancelled.
- Checking that all officials have returned their signed contract, completed Statement by a Supplier and Contractor Details forms to <u>IGSA Sport</u> (they cannot umpire until these have been completed and returned). Once the forms are completed, distribute the umpire cards and sign them after each round.
- Should an **accident** occur during the match, implement the procedure outlined in the Conveners' Handbook. In brief this involves:
  - 1. reassuring the injured player
  - 2. seeking help staff member, team manager, parent
  - 3. assessing injury if serious call ambulance and ensure injured player is accompanied
  - 4. complete a detailed **accident report** and submit via email with summary sheet.
- In the event of a breach of the Code of Conduct or complaint, complete a detailed **incident report** and submit via email with summary sheet. If necessary, contact Kate Howitt or Matt Mulroney.
- After the final match, completing the Summary Sheet and Venue Conveners' Declaration and return the required paperwork to the IGSA Sport Office.
- After all matches are finished, enter the results in SPAWTZ and mark the attendance / availabilities and send the summary sheet via email to the IGSA Sport office immediately; at the latest by 8am Monday morning. Posting all originals as soon as is practicable.
- Completing the convener's game sheet each round with details of umpires and match times.
- Sighting and verifying qualifications of all umpires. These details are to be noted on each card to ensure correct payment during and at the end of the season.
- Packing away the venue after play has finished.

Where required, **contact Kate Howitt (0412 097 811) or Matt Mulroney (0493 092 881) for advice** on your duties, responsibilities, incidents or accidents.

### IGSA Sport Netball Dates and Committee

Dates	Event
24 March 2025	IGSA Sport netball 15&U and 19&U teams representative player nominations
24 March 2025	IGSA Sport netball term 2 team entries, player profiles & officials due
7 April 2025	IGSA Sport netball term 2 grading meeting
28 April 2025	IGSA Sport netball term 2 registrations due
5 May 2025	IGSA Sport netball 15&U and 19&U representative trials
8 May 2025	NSW CIS netball 15&U and 19&U team lists due to attend All Schools trials
15 May 2025	NSW CIS Netball 15&U & 19&U Championships
10 June 2025	IGSA Sport netball term 3 team entries, player profiles & officials due
25 June 2025	IGSA Sport netball term 2 post season meeting
25 June 2025	IGSA Sport netball term 3 grading meeting
21 July 2025	IGSA Sport netball term 3 registrations due
1 August 2025	PLC Armidale & NEGS hockey & netball games
29 August 2025	PLC Armidale & NEGS hockey & netball games
18 September 2025	NSW All Schools 15&U & Opens Netball Tri-series
22 September 2025	IGSA Sport netball term 3 post season meeting

Convener & NSW CIS Representative		Kate Irvine, Roseville College
15 & Under Team	Coach	Lauren O'Shea, MLC School
	Manager	Claire Hatherell, Brigidine College
10.9 Under Teerre	Caral	King One on Analysis
19 & Under Team	Coach	Kim Green, Ascham
	Assistant Coach	Nicole Styles, SCEGGS
	Manager	Megan O'Keeffe, Pymble Ladies' College
	Selectors	Lauren Archer, Abbotsleigh
		Brigitte Athas, Kambala
		Lisa Filby, MLC School
		Millie Basheer, Roseville College
		Nicole Barrett, Wenona
		Sarah Antico, Wenona

#### Playing Saturdays: Term 2 (Invitational)

May 3, 10, 17, 24, 31 June 7 (NO SPORT), 14, 21

There are no semi finals or playoffs scheduled with however *teams with only 6 in a grade who may play semis and / or finals.* 

### Term 3 (Championship)

July	26
August	2, 9, 16, 23, 30
September	6, 13 (Semis 1 v 4, 2 v 3 no playoffs), 20 (Finals)

\*\* Please Note: if NEGS or PLC Armidale are involved in semis then they will be played on Friday 20 September

**Trophy** - Awarded to the winner of the Championship season. The trophy is to be returned to IGSA Sport at the grading meeting – CLEANED and ENGRAVED.

S01 Champions Roseville College Donated by Wenona School

### 2025 Term 2 IGSA Sport Netball Rules & Guidelines

### Player registrations

- 1. Players must be enrolled in years 7 12 at the school they represent and be registered with the IGSA Sport office by the Monday prior to the start of the competition.
- 2. Players are considered registered after they play their second game (and signed on as required).
- 3. Players may play in a higher grade than the one in which they are registered. Once they have played 3 games in the higher grade they are then registered in the higher grade.
- 4. Team registrations have some flexibility in the first 2 weeks of the competition to ensure that girls are in the correct grade.
- 5. Where schools have teams in the same grade they must nominate the higher or lower team and rules relating to playing up or down will apply.
- 6. A player unavailable for a round game, semi or final may be replaced by a floater or a player from another team (in accordance with the playing up rules). However, you cannot exceed the number of players originally registered for that team. This does not permit girls to play in two semis or finals although they can play a maximum of two round games each week.
- 7. Byes & matches washed out will count towards games played.
- 8. A player must have signed on for 3 round games in any team for this sport, in accordance with the playing up rules to be eligible for semis and finals. Details of player eligibility will be forwarded to school staff in advance of the final round. If this is not received before the final round, school staff should contact the IGSA Sport office.
- 9. A player, who has signed on for 3 games but not played in the semi-final, is still eligible for the final.
- 10. A player may only play for 1 team in the semi-finals and finals.
- 11. Where play offs exist, semis and finals rules do NOT apply to these games.
- 12. Injured or ill players who have not signed on for 3 games are not eligible for semis or finals.
- 13. A team playing an illegal player may be required to forfeit the match.
- 14. The minimum and maximum number of registrations per team for each sport is:

Sport	Minimum	Maximum
Softball	9	13
Tennis	4	6
Basketball	5	12
Football	11	16
Hockey	11	16
Netball	7	12
Touch	6	14
Water Polo	7	13

*With an allowance for 2 extra players maximum.* Permission is required from the IGSA Sport staff to register more than the maximum. Please note - you may only field the maximum number of registrations in each round match, semi or final. Failure to do so may incur a forfeit result.

15. Each school may use up to **5** floating registrations during the season. Where a girl is used for one match only, no fee will be charged.

### Legal Playing Up Rules

### Some examples of legal and illegal plays-

- ✓ girl plays 2 matches in one day LEGAL.
- ✗ girl from J01 plays in grade S13 ILLEGAL & FORFEIT.
- ★ girl plays less than 3 round matches OR plays 3 but fails to sign on, NOT ELIGIBLE FOR SEMIS OR FINALS.
- ✓ girl in S13 plays down in S14 in Week 2 LEGAL provided she then remains in S14 for remainder of season OR if she plays up she is automatically re registered in the higher Grade.
- ✓ girl from J01 plays up Week 1 S01, Week 3 S03, Week 5 S02 AUTOMATICALLY RE-REGISTERED IN S03 - the lowest she may now play.
- ✓ a school has 2 teams in grade J01 Team 11 & 12 Players in both teams may not move between teams, regardless of which team is numbered lower.

### Legal grades for playing in round matches, semi-finals & finals

### Where necessary, players may play in another team that is in a higher grade than the team they were originally registered in. Exceptions include:

#### Senior Grades

S01 Can only play in this grade (schools with multiple teams in S01 may not move players between teams).

All other senior grades can only play in a grade higher than their own team.

### Junior Grades

- J01 Can only play in S01 –S04 (schools with multiple teams in J01 may not move players between J01 teams).
- J02 Can only play in S01 S06 and J01.
- J03 Can only play in S01 S12 & J01 J02.
- J04 Can only play in S01 S12 & J01 J03.
- Year 7 players playing in J01 J02 may play down into Y701 grade.

Year 7 players playing in J03 – J20 may play down into any year 7 grade.

Please note that a year 7 player in a junior grade may only play down twice per term.

### Year 7 Grades

- Y701 Can only play in S01 S04 & J01 J04.
- Y702 Can only play in S01 S06, J01 J12 & Y701.

### Discipline - For Breaches of Code of Behaviour

Please read the Code of Conduct available on the IGSA Sport website. A summary is contained in the Conveners handbook. Please make sure all players, coaches and umpires are aware of the Code of Conduct. An IGSA Sport Incident Report must be completed for any breaches of this code.

### IGSA Sport Summary Code of Conduct For Inter-School Sport

- **Why:** The Summary Code of Conduct is designed to provide a brief outline of the rules, guidelines and principles governing inter-school sport. It is a quick reference document only and does not replace the IGSA Sport Code of Conduct. In the event of a perceived conflict between the two, the latter will prevail.
- **Who:** The Summary Code of Conduct applies to anyone participating in IGSA Sport including students, staff, coaches, umpires, officials, parents, spectators and volunteers.

What: The Summary Code of Conduct covers four areas: principles, expectations, authority and rules.

### Principles:

- Participation in inter-school sport is important for all girls: it fosters social, emotional, personal and physical development.
- Winning is less important than co-operation, team spirit and good sportsmanship.

### Expectations:

- All participants, regardless of their role, will be expected to treat others with respect, courtesy and encouragement. Disparaging comments will not be tolerated nor will aggressive, abusive or offensive language or behaviour.
- Should disputes arise, resolve them in a calm and constructive manner.
- There will be no argument with or criticism of, the umpire. If you disagree with a decision, refer to the IGSA Complaints Policy available on the website.
- Harassment will not be tolerated in any form.

### Authority:

- The match officials have complete control of the match. In matters regarding play and the rules of the match, their decision is final.
- The venue convener has responsibility for all other aspects of the match such as safety at the venue.
- The umpire and venue convener will work together to achieve a fair outcome. They may also consult staff members present.
- In the event of misconduct, the match officials may caution, suspend or send off the offender. In extreme circumstances they may stop play or terminate the match.

### Rules:

- Unacceptable conduct is outlined in the Code of Conduct and includes any behaviour that might reasonably be expected to damage the self esteem of another or the reputation of an individual, school or the independent school sector generally. This includes derogatory remarks, dangerous behaviour, property damage, inciting violence, verbal or physical abuse or harassment.
- Players engaging in unacceptable conduct may be cautioned, suspended or sent off. Anyone else engaging in unacceptable conduct will be cautioned and if this fails, asked to leave.

### Protests

A coach or team captain is entitled to lodge a protest should she/he be dissatisfied with any aspect of the game. The following procedure will apply:

The coach or team captain must lodge the protest in writing with the Convener at the venue as soon as possible or notify the IGSA Sport staff by 12 noon on the Monday following the game.

The opposing team must be notified of the intent to protest and the reason for it. The protest will be addressed as soon as possible by the IGSA Sport staff.

### Forfeits

A team which finds it necessary to forfeit a match and is aware prior to Friday afternoon must notify: -

- A) their opponents
- B) the IGSA Sport office

**Teams more than 5 minutes late or less than the specified minimum number of players will forfeit their match.** However, opponents may choose to play the match for points or play a "friendly" match, provided this decision is made prior to the start of the match. This decision cannot be reversed once play has started. If a decision to play for points is made, the forfeit no longer applies. No extra time will apply in such a case.

In the case of a team failing to have the necessary equipment available, the non-offending team may choose to lend their gear and play for points or request a forfeit. This decision must be made prior to the start of the match.

### Venue Closure (i.e. Wet Weather, Extreme Heat)

The Convener must make a decision concerning commencement of play and any stoppages or cancellation due to inclement weather. Any such decisions should be made after consultation with coaches, managers and any school staff present. Where it is necessary to call off matches, the Convener is requested to **notify their school's sport staff** so the IGSA Sport venue closure page can be updated for players and parents to check.

The open or closed status of a venue can be checked by accessing the:

IGSA Sport competition website: https://igsasport.spawtz.com/Leagues/VenueStatus

### Point Scores & What Happens with Matches Cancelled Due to Venue Closure

In the case of venue being closed during a game, any game that has completed one half will be considered played, and the score taken from when the game was stopped.

Games that do not play, or are cancelled before reaching half time are considered cancelled.

The total point score at the end of the season for each team (before semis and finals if they exist), will be divided by the number of games played. This result is then used to determine which teams play in semis and/or finals.

There are no points awarded for games cancelled due to the venue being closed.

### Point score

Win:	<b>5</b> Points
Draw:	<b>3</b> Points
Loss:	1 Point
Forfeit:	-1 Point
Forfeit Score For / Against:	10 – 0
Washed out matches	<b>0</b> points

**For and Against:** We will continue the '**Capped Points'** system to encourage coaches to adopt the 'mercy rule' and to adopt the fairest strategy with regard to for and against points for final placings. Please note that the 'capped score' will only be in place when the IGSA Sport office records the official score. The points differential will be capped at **20** points.

### Match sheets

All girls are to sign the sheets at the Convener's table **before** play. The sheets should not leave this area. At the completion of the match, team captains and umpires must report to the Convener to complete details of the match on the sheets.

### The match sheets are to be sent in to the IGSA Office each round.

No girl is to sign for another.

If possible, each team must make sure they have a scorer to sit with the opposition scorer.

Team Captains must sign the result sheet at the conclusion of the match to verify the score. Once both captains have signed the result sheet, no changes to the score will be made. If the result is in doubt, the convener is responsible for determining the final score.

### Umpires

Students should be reminded that the umpire is in full control of the match.

**Do not argue with the umpire at any time**. **This also applies to coaches and spectators,** who are reminded that they are expected to behave in a manner which at all times reflects the ethos of the members' school of IGSA. **Spectators are not to approach umpires concerning any decision**.

Where umpires are not available at a venue, teams are responsible for starting their own matches and sharing the umpiring of that match. Extra time will not be allowed.

All teams will go on and off with the siren or bell, however the umpire has full control of the match and her / his call will indicate the start and finish of a match.

Schools travelling to Frensham should contact the P.E. Staff at Frensham a week prior to scheduled matches if they will be taking their own umpires.

### Payment Information - Conveners

IGSA Sport will determine the payment for Conveners based on prior IGSA Sport convening experience.

Completed Terms of Service		1-3	4 - 6	7 – 19	20+
Sport	Max No of match slots		Payment	per match slot	
Badminton	3	\$37	\$39	\$42	\$46
Tennis	2	\$60	\$64	\$69	\$77
Basketball	4	\$30	\$32	\$35	\$39
Football	4	\$30	\$32	\$35	\$39
Hockey	4	\$30	\$32	\$35	\$39
Netball	4	\$30	\$32	\$35	\$39
Touch	4	\$30	\$32	\$35	\$39
Water polo	5	\$24	\$26	\$28	\$31
Set Up / Pack Away Fee for all sports		\$35 / round			

- The number of game slots and fields / courts / pools used at a venue may vary each round. Conveners are only required if games are scheduled at their venue.
- It is recommended that conveners allow enough time prior to the first game to set up and after the last game to pack away the venue.
- IGSA Sport will pay up to the maximum number of game slots at the venue plus a set up / pack away fee based on the draw and games completed or partially completed.
- Conveners may, where required, umpire in addition to convening providing that convening at all times takes priority over umpiring. In this case, no more than \$25 per game may be claimed for umpiring.
- Special exceptions can be approved by the IGSA Sport staff.

### • Venue Closure Payments

	Convener
Closure during day of play.	Set up / pack away fee plus completed and / or partially completed match slots

### Payment Information - Umpires & Referees

	\$18	\$25	\$35	\$40	\$45
D14111	Bench Duty (only	Unqualified but	Y3, C or Y4	1B or Y5	1A or above
Basketball	where approved	competent,			
	by IGSA Sport)	Y1 or Y2			
	\$20	\$25	\$30	\$35	\$45
Football	Assistant Ref	Unqualified but	Level 4	Level 3	Level 2 and
		competent			above
		\$25	\$35	\$40	\$45
Hockey		Unqualified but	Foundation	Development	Advanced /
		competent	Support / Lead		Performance
		\$25	\$35	\$40	\$45
Netball		Unqualified but	Nat C or	Nat B	Nat A / AA
Netball		competent	District / Assoc.		
			Badge		
		\$25	\$30	\$32	\$35
Touch		Unqualified but	Level 1	Level 2 – 3	Level 4 - 6
		competent			
	\$18	\$25	\$30	\$32	\$35
Water	Bench Duty (only	Unqualified but	Level 1 / NSW C /	Level 2 /	Level 3 / NSW A
polo	where approved	competent	Junior Badge /	NSW B/	/ Senior Badge /
P010	by IGSA Sport)		Community Level	Development	Advanced or
				Level	Elite level

IGSA Sport will determine payment per game based on the umpire / referee's level of qualifications. The number of completed terms of umpiring the same IGSA Sport will also be taken into consideration in determining the pay rate.

IGSA Sport will pay:

- A maximum of 2 umpires / referees for all completed or partially completed games including forfeits occurring on the day.
- If there is only one umpire during the match, payment stays the same.
- For football, 1 referee and two assistant referees.
- For basketball and water polo, a maximum of 2 referees & 1 bench duty per game where considered necessary. Note bench duty will only be paid at multiple court / pool venues and must be separately identified on the convener's sheet and umpires' cards.
  - > 1 court / pool venue maximum 0 bench duty payment
  - > 2 court / pool venue maximum 2 bench duty payments
  - > 3 court / pool venue maximum 3 bench duty payments
  - Special exceptions may be approved by the IGSA Sport staff.

### Venue Closure Payments

	Umpire / Referee
Closure during day of play.	Games cancelled before completion are paid as completed. No payment for games cancelled following venue closure

### 2025 IGSA Sport Term 2 Netball Match Rules

### Playing Saturdays

May 3, 10, 17, 24, 31

June (7 - NO SPORT), 14, 21

There are no semi finals or playoffs scheduled however teams with only 4 or 6 in a grade may play semis, finals and/or playoffs.

### Match times

All match times will be 45 minute games - 4 x 10 minutes each way, 3 minutes half time and 1 minute between quarters.

There is no injury time with the exception of semi-finals and finals. Rule 9.3 from the INF (International Netball Federation) will still apply concerning stoppages and will need to be timed, however the clock will NOT stop during round games

Saturday matches will be held at 8.00 am, 9.00 am, 10.00 am & 11.00 am.

### Number of players

A team must have at least 5 players available throughout the game or a forfeit is declared. A girl may play no more than 2 matches on any one day except for semis & finals where they may only play in 1 match.

### Late Players

A team is allowed to play short, however, a player arriving late to a match may only enter the game after the play in progress has resulted in a goal. This means at the next centre pass the player must notify the umpires. The late player must take up the position that is vacant. She may only assume her rightful position after the next interval. She must sign on the score sheet before she enters the field of play.

### Safety

- (a) Where possible there should be at least 1m of clear space between the sidelines and walls / apparatus / equipment.
- (b) All posts must be appropriately padded
- (c) Provide own protective equipment, including strapping tape.
- (d) No earrings or facial jewellery of any kind to be worn or taped.
- (e) Nails must be checked before the start of every game. Nails cannot be taped.
- (f) No casts and / or splints: A girl wearing a cast or splint because of an injury may not participate.
- (g) Players are permitted to wear sports goggles, sports glasses or sports sunglasses as long as, in the opinion of the referee, they pose no danger to the player or other players. The Optometrists Association of Australia has stated that children involved in sport, requiring assisted vision, should wear protective eyewear such as sports goggles or sports glasses with soft or flexible frames fitted with a plastic or polycarbonate lens. IGSA Sport recommends players carry a letter from their optometrist confirming glasses are suitable for playing sport.

### Equipment

All equipment must comply with the requirements as set out in the current NSW Netball rule book. Balls must be leather, rubber or similar material - 690 – 710 mm circumference and 400-450 grams.

### Match Rules

Unless otherwise stated, matches will be played according to the current Netball Australia rule book. IGSA has introduced most of the new world netball rule changes as set out here: <u>https://netball.com.au/news/changes-world-netball-rules</u>. This includes Rolling Subs in 2025.

**Rolling Subs** allows players to be substituted at any time during the game, without holding the time, as long as the substitution rules are followed and a substitute is available. Time is not stopped or held for rolling subs. The rolling substitute stands in the designated area (normally near the team's bench or score bench).

Before leaving the designated area, the sub tags hands with the player leaving the court. Players must not delay play or interfere with the umpire's movement. The offside rule must be observed when entering/exiting the court. Only one rolling sub can be made at a time. A second set of bibs/patches is strongly recommended and preferred; however, a quick exchange is also allowed (play will not stop for this exchange). Teams do not have to use rolling subs.

IGSA Sport will not introduce Tactical Changes at this stage.

### Game Management

As per section 13 from the INF - players are expected to play fairly and without foul play. Under the 2018 rules players and coaches can expect umpires to:

- issue a penalty with a sanction,
- issue an official warning,
- suspend a player for 2 minutes, or
- order a player off.

It may occur in this order or an umpire may deem the foul play severe and take any or all of these actions as deemed necessary

No substitutions are to be made in extra time periods (except in cases of injury).

### Uniforms

Players must play in their nominated school sports uniform or netball uniform. Please note that this may vary within a school where juniors and seniors wear a different uniform or a school is undergoing a uniform change. School playing shorts should not have pockets.

All girls must wear positional patches. Schools with similar uniforms please check patches are a different colour. Schools playing against those with a similar uniform should bring / wear different coloured bibs.

Players are not permitted to wear gloves without a medical reason and documentation stating such.

### Scoring

We will continue using the 'Capped Points' system to encourage coaches to reduce large differentials in the score line and to adopt the fairest strategy with regard to for and against points for final placing. Please note that the 'capped score' will only be in place when the IGSA Sport office records the official score. The score differential will be capped at **20** goals.

### Umpires

Schools who wish to take umpires to Frensham must contact Frensham no later than Tuesday of that week to let them know which games they will cover.

Umpires are encouraged to wear white or club uniforms to matches.

The minimum standard for umpires allocated to top grades should be a National C badge (where possible).

### Semi and Finals

Where no semis or finals are played, the premiership will be "first past the post" and will be decided as detailed below:

- The position of teams is determined by their final ranking according to the final averaged points score at the end of the rounds.
- If teams have the same averaged points at the end of the rounds, the premiership will be declared "joint premiers".

**In the event of a grade playing semis and / or finals** the following will apply – semis will play 1 v 4 and 2 v 3. There will be no playoffs for teams finishing in 5<sup>th</sup> – 8<sup>th</sup> positions.

The following will be used to determine final standings and therefore the teams who will play in semis and / or finals:

- 1. The position of these teams is determined by their final ranking according to the average of the final points score at the end of the rounds.
- 2. If two teams have the same average points, it will revert to the winner of the match played between these teams.
- 3. If two teams have the same average points at the end of the rounds and the match between them was a draw or washout, the positions for semis / straight finals will then be determined by their match points (for / against) difference.
- 4. If three or more teams have the same average points, the positions for semis / straight finals will be determined by the difference between their for and against scores taken from matches played only between tied teams and averaged over the number of rounds played.
  - i. If item 4 cannot determine necessary positions, teams no longer in contention will be removed from consideration and positions of remaining teams will be determined by the average points from matches played between only teams still in contention.
  - ii. If 4.i. cannot determine necessary positions, the team that has the highest number of "for" points will be ranked highest.
- 5. If necessary positions still cannot be determined, the final rankings will be decided by a drawing of straws (undertaken by IGSA Sport staff), unless schools involved agree to play a tie-breaker fixture prior to the semis/ finals match weekend.

### Injury time will apply in semis and finals for all grades

Injury time must be timed. Please ensure a stopwatch or similar timing device is used at semis and finals venues. As per rule 9.3 from the INF all stoppages including blood are 30 seconds and the injured player MUST be replaced. Teams can make positional changes as long as it does not exceed the 30 seconds injury time.

### Teams to play in the finals will be decided on the results of the semis and the winners of each semi will play in the final.

Semi-Finals: If the score is a draw at the end of regular time in SEMIS for all grades - 6 minutes (3 minutes each way - immediate changeover) will be played. No position changes are allowed. No substitutions are to be made (except in cases of injury). If a draw still exists at the end of extra time, the team that finished highest on the table will progress to the finals.

**Finals: If the score is a draw at the end of regular time in FINALS for all grades -** an extra 6 minutes (3 minutes each way - immediate changeover) will be played. No position changes are allowed. No substitutions are to be made (except in cases of injury). If a draw still exists at the end of extra time, the teams will be declared Joint Premiers.

When a venue is closed and the final is unable to be played, both teams will be declared joint premiers.

NB: No player may take part in a semi-final or final unless they have played 3 competition matches.

### Mercy Guidelines for Netball

### These are guidelines and can't be enforced upon a team, coaches are encouraged to consider some of the following strategies:

- When the winning team has a large lead, you may have the girls try different playing positions.
- If a team is to have a 20-goal lead, the losing team has centre pass until the deficit is back within 20 points then it goes back to every alternate centre pass.

### 2025 Term 2 Netball Venues

VENUE	ADDRESS	SUBURB	NOTES for Parking & Access	Dogs Allowed Yes / No	Map Link
Five Dock Leisure Centre	Cnr Queens Rd & Williams St	FIVE DOCK	Please note that no entry is allowed until 8am. Teams are to warm up outside and will be given 5 minutes warm up once inside.	No Dogs Allowed	https://goo.gl/maps/235m5
Netball Central PLEASE NOTE THIS IS NOT SPORTS HALLS.	2 Olympic Boulevard (cnr Sarah Durack Ave)	SYDNEY OLYMPIC PARK	The closest parking station is P3 which is directly opposite Netball Central, while P4 is a short walk from the venue.	No Dogs Allowed	https://goo.gl/maps/h3WPzeHX6UK2
Robyn Webster Sports Centre	LOT 7021 Holbeach Ave	TEMPE	City of Sydney Netball Assoc. Via Princes Highway, there is a set of lights to turn from either direction into Holbeach Avenue. Continue straight ahead at roundabout to the parking area in front of building.	No Dogs Allowed	https://goo.gl/maps/eehnHhJXLkB2
Tara Anglican School	Masons Drive	NORTH PARRAMATTA	Parking available in school grounds	No Dogs Allowed	https://goo.gl/maps/8U163N1bqXGJmCM86
Wenona	6 Elliot St	NORTH SYDNEY'	Entrance to the Athenaeum off Elliott Street - end of cul de sac. Limited parking in Elliott Street and Ridge Street.	No Dogs Allowed	https://goo.gl/maps/a5oEwRMNZQPYHZXw5

### Venue Closure Procedure and Guidelines

Due to the short season for all IGSA Sport competitions, every attempt is made to play the inter-school matches and cancellations of Saturday sport are rarely made before Saturday morning, unless a venue notifies IGSA Sport that the facilities will not be playable prior to this.

### Procedure

If required, venue conveners should liaise with school sport staff or coaches to determine suitability for play. Where it is necessary to call off matches, the Convener is requested to notify their school's sport staff so the IGSA Sport venue closure page can be updated for players and parents to check.

Taking in to consideration that once a venue is closed, the venue does not reopen. The venue convener is only required to stay 30 minutes after the venue closure. If necessary, continue to liaise with IGSA Sport staff throughout the morning.

### To find out if a venue is opened or closed go to https://igsasport.spawtz.com/Leagues/VenueStatus

You do not have to be registered to use SPAWTZ so students, coaches and parents can all access them from their smart phones, tablets or computers.

- ✓ Check venue closures (Click on the venue closures icon)
- ✓ Find matches for selected teams (including links to maps)
- ✓ Check results and ladders

If play has not been cancelled by IGSA Sport and there is a concern that the weather may impact on the venue, go to your venue and assess its suitability for play.

### General Guidelines

- Play should not commence under any circumstance if there is a risk of injury to those involved.
- If conditions deteriorate during the course of the game / match such that it becomes unsafe to continue, play must cease immediately.
- If an outside venue (non school) is closed by the local council concerned, play must not commence.
- The **lightning safety code** is based on the 30 / 30 rule which calls for all play to be stopped when the lightning / thunder ratio reaches 30 seconds or less, i.e. the time between when the lightning is seen and the last thunder is heard is 30 seconds or less. This means that lightning is seen 10 km away and the next strike has a "significant risk" of hitting the people who have seen the lightning and heard the thunder. All participants must be aware that in the event of lightning, play must not resume until 30 minutes after the last lightning strike and thunder.
- All play must cease immediately if there is **hail**. All students, officials and spectators should seek cover immediately.
- Care should also be taken in the event of **extreme heat**. If there are any concerns or doubt, use refer to the "IGSA Sport Hot Weather Guidelines" or contact the IGSA Sport staff. After consultation with coaches, players and referees, extra drink breaks or cancellation of play should be considered immediately
- Care should also be taken in the event of **poor air quality**. If there are any concerns or doubt, refer to the "IGSA Sport Air Quality Guidelines" or contact the IGSA Sport staff. After consultation with coaches, cancellation of play should be considered immediately

### IGSA Sport Hot Weather Guidelines

Each and every school has a responsibility to educate the participants concerning the steps to avoid dehydration and appropriate sun protection.

### Procedure

STEP ONE:	Altering the conditions of play.	
Tennis	Allow additional breaks to drink and sun protect (shade) where possible.	
Softball	Allow additional breaks to drink and sun protect (shade) where possible.	
Basketb	Allow additional breaks to drink.	
Footbal	Allow additional breaks to drink and sun protect (shade) where possible.	
Netball	Allow additional breaks to drink and sun protect (shade) where possible.	
Hockey	Allow additional breaks to drink and sun protect (shade) where possible.	
Water P	SMA suggests that NO changes to play are needed. Be mindful that indoor facil spectators and officials may be an issue with both temperature and humidity.	ities for
Touch	Allow additional breaks for drinks and play 4 quarters rather than 2 halves. Lanumber of 11.00am matches or where possible play no matches at 11.00am.	imit the

### STEP TWO: Cancellation at the venue

Schools and venue conveners will assess the need to close the venue on a case by case basis. Interim measures provided by the SMA guidelines (below) should be considered prior to cancellation.

At an ambient temperature of 36 or above sport must STOP immediately. The normal rules concerning venue closure will apply. There will be no further sport at that venue for the rest of the day.

### STEP THREE: Cancellation by the IGSA Sport office

In extreme conditions, the IGSA Sport office will decide in the interest of the players, spectators and official's welfare that sport be cancelled prior to the day of sport. It would only be for unusual "heatwave" conditions or variations from the average temperature for the time of the year.

This decision should not be taken lightly. The IGSA Sport office will make this decision in consultation with Heads of Sport and the Standing Committee guided by the Sports Medicine Australia (SMA) Guidelines.

### SMA Guidelines

### Heat exhaustion

Characterised by a high heart rate, dizziness, headache, loss of endurance / skill / confusion and nausea.

The skin may still be cool / sweating, but there will be signs of developing vasoconstriction (e.g., pale colour).

To avoid heat exhaustion, if people feel unwell during exercise they should immediately cease activity and rest. Further benefit comes if the rest is in a shaded area with some passing breeze (from a fan if necessary) and the person takes extra hydration. Misting or spraying with water can also help.

### Heat stroke

Characteristics are similar to heat exhaustion but with a dry skin, confusion and collapse.

Heat stroke may arise in an athlete who has not been identified as suffering from heat exhaustion and has persisted in further activity.

Any collapsed athlete must be treated immediately. It should be assumed that any collapsed athlete is at danger of heat stroke. The best first aid measures are "Strip / Soak / Fan":

strip off any excess clothing;

soak with water;

fan;

ice placed in groin and armpits is also helpful.

The aim is to reduce body temperature as quickly as possible. The athlete should immediately be referred for treatment by a medical professional. Important: heat exhaustion/stroke can still occur even in the presence of good hydration.

### Dehydration

Dehydration is fluid loss which occurs during exercise, mainly due to perspiration and respiration. It makes an athlete more susceptible to fatigue and muscle cramps. Inadequate fluid replacement before, during and after exercise will lead to excessive dehydration and may lead to heat exhaustion and heat stroke.

### Outside temperature

Ambient temperature is the most easily understood guide available, and is most useful on hot, dry days

- 15 20 Low: heat illness can occur in distance running. Caution over-motivation.
- 21 25 Exceeds 70% Low moderate: increase vigilance. Caution over-motivation.
- 26 30 Exceeds 60% Moderate: reduce intensity and duration of play / training. Take more breaks.
- 31 35 Exceeds 50% High very high: uncomfortable for most people. Limit intensity, take more breaks. Limit duration to less than 60 minutes per session.
- 36 and above Exceeds 30%: very stressful for most people. Postpone and wait for cooler conditions (or a cooler part of the day) or cancellation.

OR

WBGT Temperature (WBGT) index. The WBGT is useful when humidity is high.

- < 20 Low: heat illness can occur in distance running. Caution over-motivation.
- 21 25: moderate to high Increase vigilance. Caution over-motivation. Moderate early preseason training intensity and duration. Take more breaks.
- 26 29 High very high Limit intensity. Limit duration to less than 60 minutes per session.
- 30 and above: extreme. Consider postponement to a cooler part of the day or cancellation (allow swimming).

The Bureau of Meteorology (BOM) produces ambient and WBGT readings for many locations in Australia. You can check these readings and a guide for the relative risk for your location at <u>www.bom.gov.au/info/thermal\_stress/index.shtml</u>

### IGSA Sport Air Quality Guidelines

Each and every school has a responsibility to educate themselves about the Air Quality Index (AQI) and its effect on sporting activities.

### Procedure

### Cancellation at the venue

Using the AQI available, all matches should be monitored on a regular basis by the venue convener or the host school's Head of Sport. If the AQI is "poor", warnings will be issued by the venue convener and the host school's Head of Sport to parents and athletes, that the conditions may pose a health hazard, particularly to those with respiratory or cardiovascular conditions. Venue conveners, in conjunction with the host school's Head of Sport, will decide to close the venue if the air quality is at a "hazardous" level. For this to happen, the AQI should be at 200 or greater.

The normal rules concerning venue closure will apply. There will be no further sport at that venue for the rest of the day.

### Cancellation by the IGSA Sport office

In extreme conditions and using all available information, the IGSA Sport office will decide in the interest of the players, spectators and official's welfare that sport be cancelled prior to the day of sport.

This decision should not be taken lightly.

### Guidelines

When pollution exposure is at low levels, the respiratory tracts usual defence mechanisms trap, transport and clear pollutants effectively. With elevated exposure, short-term accumulation can occur resulting in inflammation and this can exacerbate a number of health conditions with asthma being the most common in athletes.

When threatening or dangerous air quality levels are present, the AQI increases. The AQI is an accepted means of quantifying air quality by public health authorities encompassing:

- Air pollution levels at the nearest monitoring site or region
- The common contributing pollutants
- The overall health risk associated with a given rating.

The AQI is updated hourly and provides an easy-to-understand index. Current Air Quality

Attentive monitoring of the local AQI and associated air quality alerts, especially during times of extreme environmental conditions, is recommended.

### Venue Conveners Checklist

### General Preparation

- ✓ Read and understand the Conveners Handbook and have it with you at all times. Please be aware that IGSA Sport rules may differ from club rules.
- ✓ Each round prior to the start of play, conduct a risk and safety audit of your venue and know where all facilities are located.
- ✓ Prepare your equipment cover all contingencies. Make sure you have spoken with your school and if not at a school venue, make sure you know who to speak to in order to have the correct equipment available to you.
- ✓ Make sure you have your own equipment every round e.g. Pens, whistles, first aid, conveners pack, score sheets, risk warning.
- ✓ Organise first aid equipment & ice. School venues should provide this. If at an outside venue please keep receipts of all ice purchases and you will be reimbursed with your payment.
- ✓ Know what is expected of you at your particular venue.

### **Pre-Match** Duties

- ✓ Contact IGSA Sport if you have not received the match sheets by Thursday morning. They are normally emailed on Tuesday or Wednesday.
- ✓ Check the draw and know how many courts / fields / pools etc you have each round.
- ✓ Contact umpires / referees if there are any changes to the draw.
- ✓ Set up conveners table in an obvious position where you can see all courts / fields if possible and display risk warnings in obvious & visible positions.
- ✓ Provide information to players, parents, coaches & umpires / referees regarding matches to be played.
- ✓ Ensure players sign on correctly.
- ✓ Check that all umpires / referees have filled out the necessary IGSA Sport paperwork <u>before</u> they umpire. This includes having a WWC clearance from IGSA Sport as advised.
- ✓ Allocate umpires / referees to courts / fields and make sure every match has at least one (1) official to start the match. (Coaches MUST step in if necessary).
- ✓ Ensure there are scorers for each match one (1) from each team, preferably sitting together.
- ✓ Decide on venue closures using IGSA Sport guidelines.

### Match Procedure

- Time the matches central timing. No injury time for any matches unless specified for semis / finals where being played.
- ✓ Cancel matches if necessary wet weather, heat, misconduct.
- ✓ Treat & record injuries on an IGSA Sport Accident Report ensuring all details are completed.
- ✓ Monitor behaviour spectators, players, coaches and use the IGSA Sport Code of Conduct to help you. When resolving disputes, make sure you introduce yourself and your position before discussing any breaches of conduct.
- Ensure spectators / coaches etc. are not impeding the field / court of play. Spectators should not be able to obstruct or interfere with match proceeding e.g. too close to umpires / referees on sidelines.

### Post Match Procedure

- ✓ Collect match sheets and make sure they are signed by both team captains and umpires / referees' names are recorded.
- ✓ Discuss any issues that may be raised by coaches about the match and record if necessary on an Incident Report to be returned to IGSA Sport.
- ✓ Make sure any breaches of the Code of Conduct are clearly recorded on an Incident Report, indicating the player(s) / team name involved.
- ✓ Record scores on the Summary sheet.
- ✓ Enter scores in to SPAWTZ and record attendance / availabilities **ASAP after games conclude,** preferably by Sunday night, (or by 8am Monday morning at the *very* latest).
- Email Summary sheet and Safety & Risk Assessment Inspection Checklist to IGSA Sport by Saturday afternoon, particularly for results from the round 7 matches and the semi finals as draws will be organised from these results.
- ✓ Post original match sheets, Weekly Summary sheets, Venue Declaration and Risk Assessment Inspection Checklist ASAP over the weekend or by 8am Monday. Also include any umpire / referee forms that may have been completed – do not hold on to them until the end of the term.
- ✓ Complete the convener's game sheet each round with details of umpires / referees and match times.
- ✓ When requested, post the relevant and fully completed conveners game sheet including details of how many matches each umpire / referee officiated so that your payments can be processed. After the finals (or last round), please send your final conveners game sheet along with the completed umpire / referee cards so all final payments for the term can be arranged. Post any other documents from umpires / referees or yourself that were not completed earlier in the season.

### Make Sure:

- ✓ You are clearly identifiable as the convener of the venue by wearing IGSA Sport clothing where possible and the supplied name tag at all times.
- ✓ If umpires / referees are not showing up, contact the IGSA Sport office.
- ✓ The umpires / referees available are fair and consistent.
- Regular umpires / referees are dressed appropriately from round to round e.g. no ripped jeans and bare feet / thongs.
- ✓ You are always approachable and arbitrate fairly and by the rules.
- ✓ Call on the IGSA Sport staff if needed.
- ✓ Don't let situations get out of hand.
- ✓ Use common sense at all times.



### Play by the Rules - Maintaining Appropriate Boundaries

Working with children can be enjoyable, rewarding, challenging, frustrating and entertaining - as it should be. It also needs to occur in a positive, respectful and safe environment where children aren't put at risk and adults are protected from accusations of abuse.

As an adult, it is your responsibility to establish and maintain clear professional boundaries with children and young people in sport.

### Step 1: Establishing boundaries

### a) Communication

- Be aware of what you say and how it might be interpreted.
- Tell children and their parents about your coaching style and explain if / when you're likely to touch children.
- Use age appropriate language in the presence of children.
- Always give feedback that relates to the child's performance, not their personality or appearance.

### b) Physical contact boundaries

Only touch children if:

- the contact is relevant to the skill being developed.
- you've asked their permission to do so.

Minimise contact as much as possible (i.e. don't press against a child or have your whole body against a player; be aware of which parts of your body are in contact with the player).

Don't have intimate relationships with people under the age of 18.

### c) Location boundaries

Make sure you're never alone with a child (e.g. in a car, changing room etc.).

Avoid entering change rooms. If you have to do so, always knock and announce that you're coming in. Try and have another adult with you.

Don't invite children to your home or encourage them to visit.

You can reinforce your ability to create a safe, positive environment by:

- Complying with your club's policies and procedures for dealing with children;
- Complying with your state or territory's child protection legislation;
- Keeping your coaching skills up to date;
- Seeking advice if you're ever in doubt about a situation or you're concerned about a player's behaviour;
- Showing leadership and addressing instances of inappropriate behaviour when they occur: e.g. stopping team bonding activities that involve abuse, humiliation or risk taking;
- Prohibiting hurtful or sexually provocative games; and
- Forbidding bullying, ridiculing, scapegoating etc.



### Step 2: Maintaining and managing boundaries

Boundaries aren't always easy to maintain, particularly if there's only a few years difference between you and the young people you're coaching. Yet a very real power imbalance exists that can't be overlooked. You're in a position of authority. You have more experience. And you're older than the children/young people in your care. And, because they are in your care, you need to make sure you don't overstep professional boundaries.

The following questions will help you decide if you're maintaining those boundaries:

- a) Am I treating all children/young people in a similar manner or do I act differently towards one particular child?
- b) Do I talk, dress or act differently when I'm with a particular child?
- c) Would I behave this way if other adults were present?
- d) Would I feel comfortable if I observed this behaviour in another adult?
- e) Could my actions have negative consequences?
- f) If I were a parent, would I want an adult behaving this way towards my own children?

Occasionally a child or young person may attempt to initiate an inappropriate relationship with you (e.g., by asking you out, sending you flirtatious messages, behaving provocatively). If this happens, there are a number of options available that you may consider taking including:

- a) Contacting your child protection authority or an appropriate agency for advice;
- b) Advising a relevant club/association administrator about the problem and requesting that they speak to the child's parents/guardians; or
- c) Transferring the young person to another team / coach.

If children want to touch you – by holding hands, hugging you, wanting cuddles etc. – you need to gently dissuade them from doing so.

### One on one coaching

If you need to conduct one-on-one coaching, make sure it's with the parents' knowledge and consent and preferably that it occurs in a public and visible location.

### Coaching children with special needs

If you're coaching a child with special needs you may need to have more frequent physical contact with them. Talk to the child and their parents about how you can meet your duty of care obligations in a safe, supportive manner.

Basically, however, you still need to adhere to the boundaries outlined above e.g., don't touch the child more than is necessary; when you do so make sure it's in a public place and that there are other people around who can see you etc.

For more information on coaching children with special needs visit www.ausport.gov.au/dsu/index.asp .

### Cultural considerations

Different cultures have different attitudes and traditions around touch – being aware of those traditions will help you avoid causing embarrassment and offence. If you know that a child's family have escaped traumatic circumstances, you'll need to use diplomacy, tact and care in your relationship with the child.



### Physical Contact with Children

Issues surrounding physical contact in sport can be controversial and complex. Some sports require physical contact between adults and children for skill development; others do not.

If physical contact is to occur, it should always be within clear guidelines to reduce the risk of inappropriate touching and to ensure people working with children e.g., coaches, officials etc. are not placed in situations where they could be accused of abuse.

### Physical contact is appropriate if it:

- is used to assist in skill development
- is required for the child's safety
- occurs with the player's understanding and permission
- is for the child's benefit, not adult gratification
- occurs in an open environment.

### Physical contact is inappropriate if it:

- includes touching the groin, genital area, buttocks, breasts or any part of the body that may cause distress or embarrassment
- frightens, distresses or embarrasses a child
- destroys their trust
- occurs in a private place.

Laws exist throughout Australia to protect children and young people from abuse. Measures that are genuinely necessary to protect the health and safety of children and young people are permitted. In deciding whether contact is appropriate ask: "Is it serving the needs of the player/participant or the adult?"

### About Play By The Rules

Play by the Rules provides information and online learning for community sport and recreation on how to:

- prevent and deal with discrimination, harassment and child abuse, and
- develop inclusive and welcoming environments for participation.

Check the website more information about how schools and sporting organisations can use the resources on Play by the Rules to promote inclusive, safe and fair participation.

*Play by the Rules* is a unique partnership between the Australian Sports Commission, the Australian Human Rights Commission, all state and territory sport and recreation and anti-discrimination agencies and the NSW Commission for Children and Young People.

The information on *Play by the Rules* is not intended to be, nor should it be relied upon as, a substitute for legal or other professional advice.



### Play by the Rules is supported by the following Australian, State and Territory Government agencies

- Australian Sports Commission <u>www.ausport.gov.au/supporting/ethics</u>
- Northern Territory Sport & Recreation
- Office for Recreation and Sport South Australia
- Sport and Recreation Services ACT
- Sport and Recreation NSW
- Sport and Recreation Services Queensland
- Sport and Recreation Tasmania
- Sport and Recreation Victoria
- Sport and Recreation Western Australia
- Australian Human Rights Commission
- ACT Human Rights Commission
- Anti-Discrimination Board of NSW
- Anti-Discrimination Commission Queensland
- Equal Opportunity Commission of South Australia
- Equal Opportunity Commission of Western Australia
- Northern Territory Anti-Discrimination Commission
- Tasmanian Office of the Anti-Discrimination Commissioner
- Victorian Human Rights and Equal Opportunity Commission
- New South Wales Commission for Children and Young People

*Please use this form to provide details of any incidents that occur at your venue.* An incident is classified as something that was considered a breach of the IGSA Sport Code of Conduct, Harassment or any other IGSA policy.

### THIS FORM IS NOT TO BE USED FOR REPORTING ACCIDENTS.

Please note that there is no need to complete both a paper version from the handbook and the digital version via the QR code or link. However, if you are unable to access the digital versions, please ensure you use the paper copies in the Convener Handbook.

### Completing a form via your phone:

- When required to complete an incident report, scan the QR code either below or from the laminated page to launch the form in your phone's browser window.
- Complete all required information on the form and hit submit at the bottom of the page.
- Ensure that you see the 'Thank You' page to confirm that your submission has been received.



### Completing a form via your laptop:

- Prior to the first round of fixture, bookmark the following pages in your browser:
  - o Injury and accident report: <u>https://form.jotform.com/231987928108065</u>
  - o Incident report: <u>https://form.jotform.com/231990649486876</u>
  - o Venue inspection checklist: <u>https://form.jotform.com/231990927900866</u>
- If you will require Wi-Fi at your venue, please ensure you have also arranged this with the staff member responsible for that venue.
- Complete all required information on the form and hit submit at the bottom of the page.
- Ensure that you see the 'Thank You' page to confirm that your submission has been received.

Please use this form to provide details of any incidents that occur at your venue.

An incident is classified as something that was considered a breach of the IGSA Sport Code of Conduct,

Harassment or any other IGSA policy.

### THIS FORM IS NOT TO BE USED FOR REPORTING ACCIDENTS.

### INCIDENT DETAILS

Date and Time of incident

Venue at which incident occurred

**Sport** being played at that venue

Venue Convener on duty at the time of the incident:

Name and school of people involved

Incident Description (please provide as much detail as possible)

Witnesses to the incident (Name and contact details if not a school contact)

Name & Signature of person completing this form

Please use this form to provide details of any incidents that occur at your venue.

An incident is classified as something that was considered a breach of the IGSA Sport Code of Conduct, Harassment or any other IGSA policy.

### THIS FORM IS NOT TO BE USED FOR REPORTING ACCIDENTS.

INCIDENT DETAILS				
Date and Time of incident				
Venue at which incident occurred				
Sport being played at that venue				
Venue Convener on duty at the time of the incident:				
Name and school of people involved				
Incident Description (please provide as much detail as possible)				
Witnesses to the incident (Name and contact details if not a school contact)				
Name & Signature of person completing this form				

Please use this form to provide details of any incidents that occur at your venue.

An incident is classified as something that was considered a breach of the IGSA Sport Code of Conduct, Harassment or any other IGSA policy.

### THIS FORM IS NOT TO BE USED FOR REPORTING ACCIDENTS.

INCIDENT DETAILS				
Date and Time of incident				
Venue at which incident occurred				
Sport being played at that venue				
Venue Convener on duty at the time of the incident:				
Name and school of people involved				
Incident Description (please provide as much detail as possible)				
Witnesses to the incident (Name and contact details if not a school contact)				
Name & Signature of person completing this form				

### Accident & Insurance Information

**IGSA Sport does not insure** against the cost of medical or dental expenses incurred by students, teachers, umpires, conveners, spectators or any other person participating in school sport.

The NSW State Government provides free **serious injury and death cover** to all NSW school children while they are participating in school authorised sports under the Supplementary Sporting Injuries Benefits Scheme. This Scheme was established to cover accidents or injuries to school children.

All NSW school children, within both the public and private systems are automatically covered under the Supplementary Scheme. Cover is provided for school authorised sporting or athletic activities.

A lump sum benefit is payable to any schoolchild (or the Public Trustee should the child be under 18 years of age) who is injured while participating in a school authorised sporting or athletic activity and who has suffered a permanent disability of a certain kind.

The Supplementary Scheme **does not cover medical expenses or dental costs**. For more information about the Supplementary Sporting Injuries Benefits Scheme and the cover provided, please visit the NSW Sporting Injuries website –

For more information on NSW Sporting Injuries benefits and entitlements or how to apply, visit <u>https://www.icare.nsw.gov.au/injured-or-ill-people/sporting-injuries/who-we-care-for</u>, email <u>sportinginjuries@icare.nsw.gov.au</u> or call (02) 7922 5392.

Although IGSA Sport takes measures to make the sporting activities as safe as reasonably possible for participants, there is a risk that students can be injured and suffer loss (including financial loss) and damage as a result of their participation in these sporting activities, whether at training or in actual events. **IGSA Sport therefore advises participants to consider their own insurance needs and to take action appropriate to their circumstances.** 

### IGSA Sport also advises to read the Risk Warning in the policies section of our website.

### First Aid

IGSA Sport recommends that all Conveners hold a current First Aid Certificate although it is not compulsory.

It is the responsibility of the Convener to make sure that ice and a first aid kit are available at the venue each Saturday. Check the first aid kit each round and replenish as necessary.

When dealing with blood or other body fluids, always wear gloves.

### Convener's Responsibilities

As the Convener responsible for the venue, you may be called upon to respond to an accident or injury. While it is impossible to predict every eventuality, the following guidelines should prove helpful:

- 1. **Stay calm and use common sense**. If the injury is severe, if you feel unqualified to deal with it or if you would like support, seek assistance from spectators. All PDHPE staff will have current First Aid certificates and several parents may have medical qualifications. Make sure their parents are contacted if they are not present at the match. Complete an injury report and forward it to the IGSA Sport office.
- 2. If the situation is an emergency, call an ambulance (ph. 000) and get help from a trained First Aider or medically qualified spectator. (NB Mobile emergency numbers may be different –often 112. Know how to dial an ambulance from your mobile and program the number into your phone).
- 3. **If the situation is not an emergency**, assess its seriousness. To do this, the Australian Sports Commission recommends the "STOP" approach:
  - **S**top play or stop the player from participating.
  - ➤ Talk to the injured player to determine where the pain is felt, how serious it is and how the injury occurred. Provide words of encouragement.
  - Observe the player while you are talking to their to assess swelling, bleeding, deformity, possible concussion, etc.
  - **P**revent further injury.

- 4. **If the injury is not serious**, The Australian Sports Commission and Sports Medicine Australia recommend the "RICER" approach:
  - **R**est injured part to reduce further damage refrain from putting weight onto injured part.
  - Ice apply, wrapped in damp towel, to injured area for 20 minutes every two hours for the 1<sup>st</sup> 48 hours.
  - Compression firm (but not tight) bandaging will reduce bleeding and swelling.
  - **E**levation raise the injured area above the heart on a pillow for comfort and support.
  - **R**eferral consult a medical professional for diagnosis and further treatment if required.
- 5. For all injuries, major and minor, an IGSA Sport accident report **must be completed**.
- 6. St John Ambulance Australia encourages everyone to be prepared for whatever unfortunate event may occur and has now developed their new First Aid app for iPhone and Android phones. The range of St John phone apps can be downloaded from the Apple iTunes and Google Play app stores.

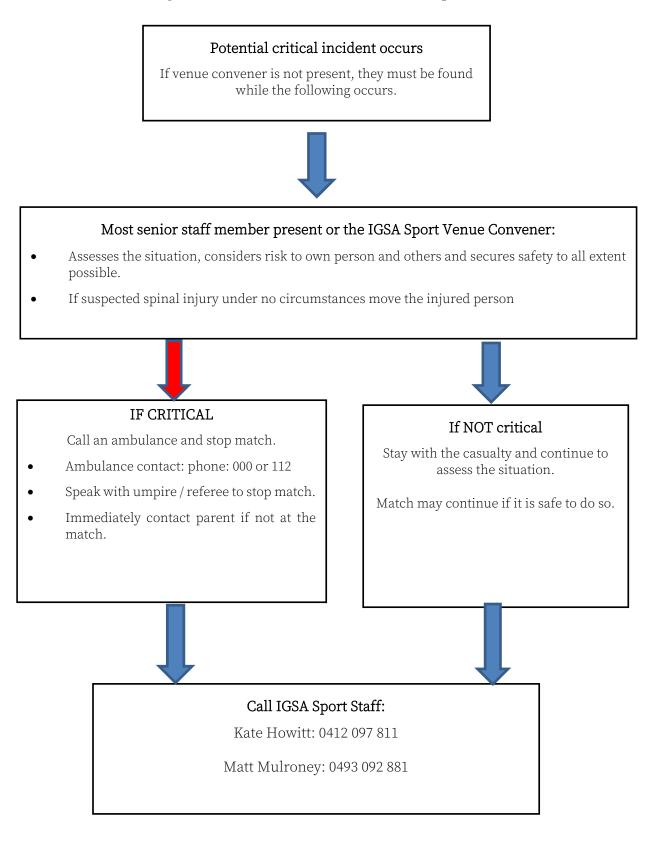
#### General Safety

- 1. Encourage players to wear sunscreen and to drink plenty of water in order to avoid dehydration. For more information, consult the Sports Medicine Australia.
- 2. If the wearing of protective equipment is mandatory, this must be enforced. If the wearing of protective equipment is merely recommended, encourage players to wear it.
- 3. If bleeding occurs, encourage players to administer their own bleeding control.
- 4. If cleaning blood or body fluid from a court, floor or change area, wear protective gloves and avoid direct contact.
- 5. Encourage players to check the suitability and condition of their equipment prior to play.

Further information is available from the following websites:

- Sports Medicine Australia http://sma.org.au/resources-advice
- Smartplay www.smartplay.com.au
- > Australian Sports Commission www.ausport.gov.au/participating/officials
- Play by The Rules www.playbytherules.net.au

### Procedure for the Management of Critical Incidents for IGSA Sport Venue Conveners



## Definition of a Critical Incident – the incident is a high risk situation and for IGSA Sport is defined as anything that cannot be managed by using simple first aid such as a band aid or icing.

### Hierarchy of Staff at a Venue

- Head of School
- Director of Sport from the school venue
- Director of Sport from school(s) involved
- PD/H/PE or other School staff
- Team coach
- Team Manager

If parent of casualty present;

• Follow all procedures in consultation with the parent

If no school staff present;

- Follow all procedures and gain assistance from:
  - Medically qualified parent / spectator e.g., doctor, nurse, physio
  - Another adult
  - Players

Once ambulance has been called, where possible, delegate responsibility of casualty to most senior staff member at the venue so the following can be addressed:

- Ambulance access
- Assist with first aid requirements e.g. water, ice.....
- On going communication with umpires / referees
- Provide feedback to players and / or spectators
- Continue to assess safety of venue

When there is no other adult present, the venue convener's first priority is to the casualty. A player can assist to call the ambulance, communicate instructions and pass on information if required.

### IGSA Sport Accident / Injury Report Form

Please note that there is no need to complete both a paper version from the handbook and the digital version via the QR code or link. However, if you are unable to access the digital versions, please ensure you use the paper copies in the Convener Handbook.

### Completing a form via your phone:

- When required to complete an accident / injury report, scan the QR code either below or from the laminated page to launch the form in your phone's browser window.
- Complete all required information on the form and hit submit at the bottom of the page.
- Ensure that you see the 'Thank You' page to confirm that your submission has been received.



### Completing a form via your laptop:

- Prior to the first round of fixture, bookmark the following pages in your browser:
  - o Injury and accident report: <u>https://form.jotform.com/231987928108065</u>
  - o Incident report: <u>https://form.jotform.com/231990649486876</u>
  - Venue inspection checklist: <u>https://form.jotform.com/231990927900866</u>
- If you will require Wi-Fi at your venue, please ensure you have also arranged this with the staff member responsible for that venue.
- Complete all required information on the form and hit submit at the bottom of the page.
- Ensure that you see the 'Thank You' page to confirm that your submission has been received.

10	SA SPORT ACCIDE	NT / INJURY REPOR	RT FORM	
Injury details: This report reflects an accurate record of the injured person's reported symptoms of injury				
NAME OF PERSON INJURED		VENUE		
School attended by injured player		Venue Convener: (Print Name & Sign)		
Players' DOB (Day/Month/Year)	/ /	DATE INJURY OCCURRE	D	/ /
Sport Being Played		First Aid Provided By:		
Team No & Grade		(Print Name & Sign)		
Does the injured player currently play	the same sport in	Yes No	Time of First Aid:	
another competition Please indicate during WHICH EVENT t	he injury occurred	Saturday Sport	INITIAL T	REATMENT
Rep Trials Rep Matches /		Sports Carnival	No treatment required	uired
□ Warm Up □ Competition	Event	D Other		
NATURE OF INJURY	New Injury		Crutches	Sling / splint
Previous injury from other terms		ured this term		Strapping
□ Other (please explain)			Massage	Stretching
CONCUSSION	Possible concussion	on - removed from play		n form distributed
└ Blisters	Inflammation / swo	elling	Spinal injury	
Bleeding nose			Cardiac problem	
Bruising / contusion	Suspected bone fra	acture / break	Dislocation	
Cut	Head injury		Burn	
Graze / abrasion	Loss of conscious no	ess	□ Insect bite / sting	
Sprain (Ligament)	Respiratory proble	m	Poisoning	
□ Strain (Muscle / Tendon)	History of asthma?	Y / N	Other:	
BODY PART INJURED (circle below) HOW DID THE INJURY OCCUR				
	Name of part LI Contact with a fixed object (e.g. wall, goal post)			
Location of injury	Contact with anot	her person	U Overbalance	
right 🙀 left left 🔾 right 🗆 Contact with a ball or equipment		U Overstretch		
	(e.g. bat / stick)		Slip/trip	
AT. TA AT. A	🗆 Fall		🗌 Running	
	Venue **Refer no	te below	Sidestep	
1-1-1	Other:		□ Landing	
	Did player return to play?	Extra detail regarding h	now the injury occurred	:
	🗆 Yes 🗆 No			
( i) ( i)	Was protective equip	nent worn on the injure	d body part?	
	🗆 Yes			
FOLLOW UP ACTION ON None	Medical practitione	r / physiotherapist	Hospital	
Ambulance Other:				
Signature of person completing form:			Date: / /	
Note: Staff without medical trainin 'diagnose' an iniury. Users	-			
'diagnose' an injury. Users of this form are advised that medical information should be treated confidentially. ** If the venue thought to have contributed to the cause of the accident / injury, please ensure you take a photo of the affected site and forward with the copy of this form.				
Please ensure you co	ontact IGSA Sport staff A	SAP if an ambulance is c	called or serious injury o	DCCURS.

10	SA SPORT ACCIDE	NT / INJURY REPOR	RT FORM	
Injury details: This report reflects an accurate record of the injured person's reported symptoms of injury				
NAME OF PERSON INJURED		VENUE		
School attended by injured player		Venue Convener: (Print Name & Sign)		
Players' DOB (Day/Month/Year)	/ /	DATE INJURY OCCURRE	D	/ /
Sport Being Played		First Aid Provided By:		
Team No & Grade		(Print Name & Sign)		
Does the injured player currently play	the same sport in	Yes No	Time of First Aid:	
another competition Please indicate during WHICH EVENT t	he injury occurred	Saturday Sport	INITIAL T	REATMENT
Rep Trials Rep Matches /		Sports Carnival	No treatment required	uired
□ Warm Up □ Competition	Event	D Other		
NATURE OF INJURY	New Injury		Crutches	Sling / splint
Previous injury from other terms		ured this term		Strapping
□ Other (please explain)			Massage	Stretching
CONCUSSION	Possible concussion	on - removed from play		n form distributed
└ Blisters	Inflammation / swo	elling	Spinal injury	
Bleeding nose			Cardiac problem	
Bruising / contusion	Suspected bone fra	acture / break	Dislocation	
Cut	Head injury		Burn	
Graze / abrasion	Loss of conscious no	ess	□ Insect bite / sting	
Sprain (Ligament)	Respiratory proble	m	Poisoning	
□ Strain (Muscle / Tendon)	History of asthma?	Y / N	Other:	
BODY PART INJURED (circle below) HOW DID THE INJURY OCCUR				
	Name of part LI Contact with a fixed object (e.g. wall, goal post)			
Location of injury	Contact with anot	her person	U Overbalance	
right 🙀 left left 🔾 right 🗆 Contact with a ball or equipment		U Overstretch		
	(e.g. bat / stick)		Slip/trip	
AT. TA AT. A	🗆 Fall		🗌 Running	
	Venue **Refer no	te below	Sidestep	
1-1-1	Other:		□ Landing	
	Did player return to play?	Extra detail regarding h	now the injury occurred	:
	🗆 Yes 🗆 No			
( i) ( i)	Was protective equip	nent worn on the injure	d body part?	
	🗆 Yes			
FOLLOW UP ACTION ON None	Medical practitione	r / physiotherapist	Hospital	
Ambulance Other:				
Signature of person completing form:			Date: / /	
Note: Staff without medical trainin 'diagnose' an iniury. Users	-			
'diagnose' an injury. Users of this form are advised that medical information should be treated confidentially. ** If the venue thought to have contributed to the cause of the accident / injury, please ensure you take a photo of the affected site and forward with the copy of this form.				
Please ensure you co	ontact IGSA Sport staff A	SAP if an ambulance is c	called or serious injury o	DCCURS.

	IGSA SPORT ACCIDENT / INJURY REPORT FORM			
		cord of the injured person's reported symptoms of injury		
NAME OF PERSON INJURED		VENUE		
School attended by injured player		Venue Convener: (Print Name & Sign)		
Players' DOB (Day/Month/Year)	/ /	DATE INJURY OCCURRE	ED / /	
Sport Being Played		First Aid Provided By:		
Team No & Grade		(Print Name & Sign)		
Does the injured player currently play another competition	the same sport in	🗌 Yes 🗌 No	Time of First Aid:	
Please indicate during WHICH EVENT t	he injury occurred	Saturday Sport	INITIAL TREATMENT	
□ Rep Trials □ Rep Matches /	Comp	Sports Carnival	□ No treatment required	
□ Warm Up □ Competition	Event	Other		
NATURE OF INJURY	New Injury		Crutches Sling/splint	
Previous injury from other terms	Previously inj	ured this term	Dressing Strapping	
Other (please explain)			Massage     Stretching	
CONCUSSION	Possible concussion	on - removed from play	Notification form distributed	
SYMPTOMS OF INJURY				
Blisters	□ Inflammation / swe	elling	Spinal injury	
Bleeding nose	Cramp		Cardiac problem	
□ Bruising / contusion	Suspected bone fra	acture / break	Dislocation	
🗆 Cut	🗌 Head injury		🗆 Burn	
Graze / abrasion	Loss of consciousne	ess	□ Insect bite / sting	
Sprain (Ligament)	Respiratory proble	m	Poisoning	
Strain (Muscle / Tendon)	History of asthma?	Y/N	□ Other:	
BODY PART INJURED (circle below)		HOW DID THE	INJURY OCCUR	
Name of part	Contact with a fixed	d object (e.g. wall, goal	post)	
Location of injury	Contact with anoth	ner person	Overbalance	
right 🔛 left 🛛 left 💭 right	Contact with a ball	or equipment	Overstretch	
	(e.g. bat / stick)		□ Slip/trip	
AT A A A	🗆 Fall			
	□ Venue **Refer note below		□ Sidestep	
	Other:		Landing	
	Did player return to play?	Extra detail regarding how the injury occurred:		
	□ Yes □ No			
	Was protective equipn	nent worn on the injure	d body part?	
$\smile$	🗆 Yes			
FOLLOW UP ACTION IN None	Medical practitione	r / physiotherapist	Hospital	
🗆 Ambulance	□ Other:			
Signature of person completing form:			Date: / /	
	-		iately qualified persons. Do not attempt to	
'diagnose' an injury. Users of this form are advised that medical information should be treated confidentially. ** If the venue thought to have contributed to the cause of the accident / injury, please ensure you take a photo of the affected site				
Please ensure you or		th the copy of this form SAP if an ambulance is (	called or serious injury occurs.	
	A sport stall A			

	IGSA SPORT ACCIDENT / INJURY REPORT FORM			
		cord of the injured person's reported symptoms of injury		
NAME OF PERSON INJURED		VENUE		
School attended by injured player		Venue Convener: (Print Name & Sign)		
Players' DOB (Day/Month/Year)	/ /	DATE INJURY OCCURRE	ED / /	
Sport Being Played		First Aid Provided By:		
Team No & Grade		(Print Name & Sign)		
Does the injured player currently play another competition	the same sport in	🗌 Yes 🗌 No	Time of First Aid:	
Please indicate during WHICH EVENT t	he injury occurred	Saturday Sport	INITIAL TREATMENT	
□ Rep Trials □ Rep Matches /	Comp	Sports Carnival	□ No treatment required	
□ Warm Up □ Competition	Event	Other		
NATURE OF INJURY	New Injury		Crutches Sling/splint	
Previous injury from other terms	Previously inj	ured this term	Dressing Strapping	
Other (please explain)			Massage     Stretching	
CONCUSSION	Possible concussion	on - removed from play	Notification form distributed	
SYMPTOMS OF INJURY				
Blisters	□ Inflammation / swe	elling	Spinal injury	
Bleeding nose	Cramp		Cardiac problem	
□ Bruising / contusion	Suspected bone fra	acture / break	Dislocation	
🗆 Cut	🗌 Head injury		🗆 Burn	
Graze / abrasion	Loss of consciousne	ess	□ Insect bite / sting	
Sprain (Ligament)	Respiratory proble	m	Poisoning	
Strain (Muscle / Tendon)	History of asthma?	Y/N	□ Other:	
BODY PART INJURED (circle below)		HOW DID THE	INJURY OCCUR	
Name of part	Contact with a fixed	d object (e.g. wall, goal	post)	
Location of injury	Contact with anoth	ner person	Overbalance	
right 🔛 left 🛛 left 💭 right	Contact with a ball	or equipment	Overstretch	
	(e.g. bat / stick)		□ Slip/trip	
AT A A A	🗆 Fall			
	□ Venue **Refer note below		□ Sidestep	
	Other:		Landing	
	Did player return to play?	Extra detail regarding how the injury occurred:		
	□ Yes □ No			
	Was protective equipn	nent worn on the injure	d body part?	
$\smile$	🗆 Yes			
FOLLOW UP ACTION IN None	Medical practitione	r / physiotherapist	Hospital	
🗆 Ambulance	□ Other:			
Signature of person completing form:			Date: / /	
	-		iately qualified persons. Do not attempt to	
'diagnose' an injury. Users of this form are advised that medical information should be treated confidentially. ** If the venue thought to have contributed to the cause of the accident / injury, please ensure you take a photo of the affected site				
Please ensure you or		th the copy of this form SAP if an ambulance is (	called or serious injury occurs.	
	A sport stall A			

	IGSA SPORT ACCIDENT / INJURY REPORT FORM			
		cord of the injured person's reported symptoms of injury		
NAME OF PERSON INJURED		VENUE		
School attended by injured player		Venue Convener: (Print Name & Sign)		
Players' DOB (Day/Month/Year)	/ /	DATE INJURY OCCURRE	ED / /	
Sport Being Played		First Aid Provided By:		
Team No & Grade		(Print Name & Sign)		
Does the injured player currently play another competition	the same sport in	🗌 Yes 🗌 No	Time of First Aid:	
Please indicate during WHICH EVENT t	he injury occurred	Saturday Sport	INITIAL TREATMENT	
□ Rep Trials □ Rep Matches /	Comp	Sports Carnival	□ No treatment required	
□ Warm Up □ Competition	Event	Other		
NATURE OF INJURY	New Injury		Crutches Sling/splint	
Previous injury from other terms	Previously inj	ured this term	Dressing Strapping	
Other (please explain)			Massage     Stretching	
CONCUSSION	Possible concussion	on - removed from play	Notification form distributed	
SYMPTOMS OF INJURY				
Blisters	□ Inflammation / swe	elling	Spinal injury	
Bleeding nose	Cramp		Cardiac problem	
□ Bruising / contusion	Suspected bone fra	acture / break	Dislocation	
🗆 Cut	🗌 Head injury		🗆 Burn	
Graze / abrasion	Loss of consciousne	ess	□ Insect bite / sting	
Sprain (Ligament)	Respiratory proble	m	Poisoning	
Strain (Muscle / Tendon)	History of asthma?	Y/N	□ Other:	
BODY PART INJURED (circle below)		HOW DID THE	INJURY OCCUR	
Name of part	Contact with a fixed	d object (e.g. wall, goal	post)	
Location of injury	Contact with anoth	ner person	Overbalance	
right 🔛 left 🛛 left 💭 right	Contact with a ball	or equipment	Overstretch	
	(e.g. bat / stick)		□ Slip/trip	
AT A A A	🗆 Fall			
	□ Venue **Refer note below		□ Sidestep	
	Other:		Landing	
	Did player return to play?	Extra detail regarding how the injury occurred:		
	□ Yes □ No			
	Was protective equipn	nent worn on the injure	d body part?	
$\smile$	🗆 Yes			
FOLLOW UP ACTION IN None	Medical practitione	r/physiotherapist	Hospital	
🗆 Ambulance	□ Other:			
Signature of person completing form:			Date: / /	
	-		iately qualified persons. Do not attempt to	
'diagnose' an injury. Users of this form are advised that medical information should be treated confidentially. ** If the venue thought to have contributed to the cause of the accident / injury, please ensure you take a photo of the affected site				
Please ensure you or		th the copy of this form SAP if an ambulance is (	called or serious injury occurs.	
	A sport stall A			

	IGSA SPORT ACCIDENT / INJURY REPORT FORM			
		cord of the injured person's reported symptoms of injury		
NAME OF PERSON INJURED		VENUE		
School attended by injured player		Venue Convener: (Print Name & Sign)		
Players' DOB (Day/Month/Year)	/ /	DATE INJURY OCCURRE	ED / /	
Sport Being Played		First Aid Provided By:		
Team No & Grade		(Print Name & Sign)		
Does the injured player currently play another competition	the same sport in	🗌 Yes 🗌 No	Time of First Aid:	
Please indicate during WHICH EVENT t	he injury occurred	Saturday Sport	INITIAL TREATMENT	
□ Rep Trials □ Rep Matches /	Comp	Sports Carnival	□ No treatment required	
□ Warm Up □ Competition	Event	Other		
NATURE OF INJURY	New Injury		Crutches Sling/splint	
Previous injury from other terms	Previously inj	ured this term	Dressing Strapping	
Other (please explain)			Massage     Stretching	
CONCUSSION	Possible concussion	on - removed from play	Notification form distributed	
SYMPTOMS OF INJURY				
Blisters	□ Inflammation / swe	elling	Spinal injury	
Bleeding nose	Cramp		Cardiac problem	
□ Bruising / contusion	Suspected bone fra	acture / break	Dislocation	
🗆 Cut	🗌 Head injury		🗆 Burn	
Graze / abrasion	Loss of consciousne	ess	□ Insect bite / sting	
Sprain (Ligament)	Respiratory proble	m	Poisoning	
Strain (Muscle / Tendon)	History of asthma?	Y/N	□ Other:	
BODY PART INJURED (circle below)		HOW DID THE	INJURY OCCUR	
Name of part	Contact with a fixed	d object (e.g. wall, goal	post)	
Location of injury	Contact with anoth	ner person	Overbalance	
right 🔛 left 🛛 left 💭 right	Contact with a ball	or equipment	Overstretch	
	(e.g. bat / stick)		□ Slip/trip	
AT A A A	🗆 Fall			
	□ Venue **Refer note below		□ Sidestep	
	Other:		Landing	
	Did player return to play?	Extra detail regarding how the injury occurred:		
	□ Yes □ No			
	Was protective equipn	nent worn on the injure	d body part?	
$\smile$	🗆 Yes			
FOLLOW UP ACTION IN None	Medical practitione	r / physiotherapist	Hospital	
🗆 Ambulance	□ Other:			
Signature of person completing form:			Date: / /	
	-		iately qualified persons. Do not attempt to	
'diagnose' an injury. Users of this form are advised that medical information should be treated confidentially. ** If the venue thought to have contributed to the cause of the accident / injury, please ensure you take a photo of the affected site				
Please ensure you or		th the copy of this form SAP if an ambulance is (	called or serious injury occurs.	
	A sport stall A			

## IGSA Sport Possible Concussion or Head Injury Notification Form

(To be given to student/parent)

Student name.....School....

Date of injury......Sport.....Venue....

The student mentioned above may have received a head injury / concussion. IGSA Sport would like to make you aware of the signs and symptoms that may arise, which may require an evaluation and/or treatment. The injured student **MUST** be to taken to hospital or to a Doctor **IMMEDIATELY** if the following occurs:

Vomiting	Develops a headache
Becomes dizzy, drowsy or nauseous	Memory difficulties
Appears vague, disoriented or confused	Develops 'pins and needles'
Stands or walks with a stagger or lurch	Slurs their speech
Cannot follow simple instructions	Becomes aggressive
Has a fit or convulsion/seizure	Displays any unusual behaviour
Cannot recall simple information	Delicate to light or noise
Slow reactions	Cannot be roused from sleep

Even if none of the above symptoms are displayed the child should rest and be observed for 24-48 hours.

**IMPORTANT NOTICE**: the student should not resume school, work, exercise, sports training or competition until authorised and cleared by a Doctor. (Please check your school's concussion guidelines/policy)

An injury report will be completed by either the venue convener, team coach or parent. This report will be sent to your school sport coordinator and Head of Sport. Please keep your school up-to-date with any diagnosis or result.

Convener Name...... Signature.....

### IGSA Sport Possible Concussion or Head Injury Notification Form (To be given to student/parent)

Student name.....School.....

Date of injury......Venue......Venue.

The student mentioned above may have received a head injury / concussion. IGSA Sport would like to make you aware of the signs and symptoms that may arise, which may require an evaluation and/or treatment. The injured student **MUST** be to taken to hospital or to a Doctor **IMMEDIATELY** if the following occurs:

Vomiting	Develops a headache
Becomes dizzy, drowsy or nauseous	Memory difficulties
Appears vague, disoriented or confused	Develops 'pins and needles'
Stands or walks with a stagger or lurch	Slurs their speech
Cannot follow simple instructions	Becomes aggressive
Has a fit or convulsion/seizure	Displays any unusual behaviour
Cannot recall simple information	Delicate to light or noise
Slow reactions	Cannot be roused from sleep

Even if none of the above symptoms are displayed the child should rest and be observed for 24-48 hours.

**IMPORTANT NOTICE**: the student should not resume school, work, exercise, sports training or competition until authorised and cleared by a Doctor. (Please check your school's concussion guidelines/policy)

An injury report will be completed by either the venue convener, team coach or parent. This report will be sent to your school sport coordinator and Head of Sport. Please keep your school up-to-date with any diagnosis or result.

Convener Name...... Signature.....

# Round Summary Sheets, Venue Convener Declaration & Risk Assessment & Inspection Checklist

## Each round, (BEFORE PLAY) Conveners are asked to - complete an on site risk and safety venue inspection.

Please note that there is no need to complete both a paper version from the handbook and the digital version via the QR code or link. However, if you are unable to access the digital versions, please ensure you use the paper copies in the Convener Handbook.

### Completing a form via your phone:

- 1. When required to complete an incident report, scan the QR code either below or from the laminated page to launch the form in your phone's browser window.
- 2. Complete all required information on the form and hit submit at the bottom of the page.
- 3. Ensure that you see the 'Thank You' page to confirm that your submission has been received.



### Completing a form via your laptop:

- 1. Prior to the first round of fixture, bookmark the following pages in your browser:
  - a. Venue inspection checklist: <u>https://form.jotform.com/231990927900866</u>
  - b. Venue Convener Declaration: https://form.jotform.com/250617429681866
- 2. If you will require Wi-Fi at your venue, please ensure you have also arranged this with the staff member responsible for that venue.
- 3. Complete all required information on the form and hit submit at the bottom of the page.
- 4. Ensure that you see the 'Thank You' page to confirm that your submission has been received.

After matches are completed – please complete the summary sheet with the match results and email them to IGSA Sport (<u>info@igsa.nsw.edu.au</u>) as soon as is practicable and update SPAWTZ with the results online.

We ask you to email the summary sheet over the weekend as a way of checking if we have any queries. It is also important that you then send the summary sheet back to IGSA Sport along with the completed match sheets as soon as possible after the matches are finished.

### Post all originals to:

IGSA Sport Office, LG1, 56 Delhi Rd, NTH RYDE NSW 2113.

After you have completed all your duties on a Saturday, please complete the attached Convener Declaration (or use the QR code to the right).

NB: It is most important that the originals of the match sheets and the summary are returned **as soon as possible**. They are not only important for the results, they also form part of our risk policy so it is important that you complete them in full and return them after each round.



## IGSA Sport Netball Summary Sheet Round \_\_\_\_

Please **EMAIL RESULTS ASAP** & then post this in with the sign on sheets.

Venue: Mail to: LG1 56 Delhi Road Email info@igsa.nsw.edu.au 9888 9477 North Ryde NSW 2113 Phone Team A Score Team B Time Grade Score **Court 1** (Please circle winning team) 8.00am 9.00am 10.00am 11.00am Court 2 (Please circle winning team) 8.00am 9.00am 10.00am 11.00am Court 3 (Please circle winning team) 8.00am 9.00am 10.00am 11.00am Court 4 (Please circle winning team) 8.00am 9.00am 10.00am 11.00am

Comments:

### Safety & Risk Assessment Inspection Checklist for IGSA Sport Sporting Venues

5	/ I	1 1 0
1. Name of	f person conducting inspection:	
Mobile	No: Re	ble - convener / umpire / other (specify):
2. Date of I	Inspection: 3.	Time of Inspection:
4. Name of	f Sporting Venue: 5.	Sport being played:
6. Safety A	Audit Checklist: <b>Please place a tick, cross or N</b>	A next to each item.
Condition of	of Goals, Nets, Hoops etc	
	All fixtures are secure and sturdy	
	Are permanently fixed to ground or side of	pool (e.g. netball, basketball, water polo)
	Are suitably padded e.g. netball	Food (0.8
	Are free of any sharp obtrusions	
	General condition is of a good standard	
	Any nets are free of holes e.g. hockey	
Condition of	of Playing Surface	
	Is free of any potholes	
	Is free of all trip and slip hazards	
	Surface does not have dangerous cracks e.g	. tennis /basketball courts
	Surface is not slippery	
	There are no tree roots over playing surface	
	There is no foreign matter on playing surfa-	ce e.g. glass, sticks, rubbish
	Appropriate line markings are visible	
	Surface is of a suitable standard and size fo	r secondary students
_	of Surrounding Fences	
	All fences are secure and sturdy	
	There is adequate fencing around the entire	
	There are no sharp or dangerous objects on	or near fences
	Fences are in good condition	
_	ange Room Facilities, Public Pavilions and Su	rrounding Spectator Areas
	Facilities are suitably clean	1
	No dangerous items are stored in pavilions	or change rooms
	All areas are free of any trip or slip hazards	
	All facilities in good condition	
	Any public seating is in good condition	
	There are no sharp or dangerous objects	
—	There is no foreign matter on ground e.g. g	, ,
7. Please m	nake any comments that you feel are relevant	regarding the safety of your venue:

8. Describe any action taken to remove or barricade any hazardous areas:

9. Hazards that need urgent attention: \_\_\_\_\_

\*\* Please take photos and email to IGSA Sport should you identify any hazards.

## Venue Convener's Declaration

This sheet must be **completed**, **signed and returned to IGSA Sport each round** by the venue convener.

**PLEASE NOTE THAT CONVENERS WILL NOT BE PAID** unless they have actioned and signed the following statement **each round and the sheet is returned to IGSA Sport**.

	that I (print name) have completed the
followin	g duties for today's round of matches:
	A <u>pre–match risk and safety audit of the venue</u> and playing conditions has been conducted by both myself and the referees / umpires (if applicable) at the venue and will be returned to the IGSA Sport office with the weekly results.
	Any identified hazards have been photographed and emailed to IGSA Sport.
	I have displayed the <b>IGSA Sport Risk Warning</b> sign in a position that is visible to all participants, and spectators and officials.
	I have confirmed that all officials have had a <b><u>WWC clearance</u></b> by IGSA Sport.
	<u>Accident reports</u> have been completed and emailed to IGSA Sport office for all accidents that have occurred today.
	<b>Incident reports</b> (e.g. breach of code of conduct) have been completed and returned to the IGSA Sport office for all incidents that have occurred today.
	I have signed all umpire / referees' cards (if applicable) at my venue and recorded a copy of the number of matches each umpire / referee has officiated on my convener's sheet.
	I have entered the results and attendance / availabilities in to SPAWTZ.
	The summary sheet for this round has been completed and emailed to the IGSA Sport office and all originals will be sent via post to the IGSA Sport office ASAP.
Venue: _	
Date:	

Signature:

## IGSA Sport Netball Summary Sheet Round \_\_\_\_

Please **EMAIL RESULTS ASAP** & then post this in with the sign on sheets.

Venue: Mail to: LG1 56 Delhi Road Email info@igsa.nsw.edu.au 9888 9477 North Ryde NSW 2113 Phone Team A Score Team B Time Grade Score **Court 1** (Please circle winning team) 8.00am 9.00am 10.00am 11.00am Court 2 (Please circle winning team) 8.00am 9.00am 10.00am 11.00am Court 3 (Please circle winning team) 8.00am 9.00am 10.00am 11.00am Court 4 (Please circle winning team) 8.00am 9.00am 10.00am 11.00am

Comments:

### Safety & Risk Assessment Inspection Checklist for IGSA Sport Sporting Venues

5	· · · · · ·	1 1 0		
1. Name of	f person conducting inspection:			
Mobile	No:	Role - convener / umpire / other (specify):		
2. Date of I	Inspection:	3. Time of Inspection:		
4. Name of	f Sporting Venue:	5. Sport being played:		
6. Safety A	Audit Checklist: <b>Please place a tick, cross o</b>	r N/A next to each item.		
Condition	of Goals, Nets, Hoops etc			
	All fixtures are secure and sturdy			
	5	e of pool (e.g. netball, basketball, water polo)		
	Are suitably padded e.g. netball			
	Are free of any sharp obtrusions			
	General condition is of a good standard			
	Any nets are free of holes e.g. hockey			
Condition	of Playing Surface			
	Is free of any potholes			
	Is free of all trip and slip hazards			
	Surface does not have dangerous cracks	e.g. tennis /basketball courts		
	Surface is not slippery			
	There are no tree roots over playing surface			
	There is no foreign matter on playing su	ırface e.g. glass, sticks, rubbish		
	Appropriate line markings are visible			
	Surface is of a suitable standard and siz	e for secondary students		
_	of Surrounding Fences			
	All fences are secure and sturdy			
	There is adequate fencing around the er			
	There are no sharp or dangerous objects	s on or near fences		
	Fences are in good condition			
_	ange Room Facilities, Public Pavilions and	a Surrounding Spectator Areas		
	Facilities are suitably clean	1		
	No dangerous items are stored in pavilio			
	All areas are free of any trip or slip haza	ras		
	All facilities in good condition			
	Any public seating is in good condition			
	There are no sharp or dangerous objects			
	There is no foreign matter on ground e.			
7. Please n	nake any comments that you feel are releve	ant regarding the safety of your venue:		

8. Describe any action taken to remove or barricade any hazardous areas:

9. Hazards that need urgent attention: \_\_\_\_\_

\*\* Please take photos and email to IGSA Sport should you identify any hazards.

## Venue Convener's Declaration

This sheet must be **completed**, **signed and returned to IGSA Sport each round** by the venue convener.

**PLEASE NOTE THAT CONVENERS WILL NOT BE PAID** unless they have actioned and signed the following statement **each round and the sheet is returned to IGSA Sport**.

	that I (print name) have completed the
followin	g duties for today's round of matches:
	A <u>pre–match risk and safety audit of the venue</u> and playing conditions has been conducted by both myself and the referees / umpires (if applicable) at the venue and will be returned to the IGSA Sport office with the weekly results.
	Any identified hazards have been photographed and emailed to IGSA Sport.
	I have displayed the <b>IGSA Sport Risk Warning</b> sign in a position that is visible to all participants, and spectators and officials.
	I have confirmed that all officials have had a <b><u>WWC clearance</u></b> by IGSA Sport.
	<u>Accident reports</u> have been completed and emailed to IGSA Sport office for all accidents that have occurred today.
	<b>Incident reports</b> (e.g. breach of code of conduct) have been completed and returned to the IGSA Sport office for all incidents that have occurred today.
	I have signed all umpire / referees' cards (if applicable) at my venue and recorded a copy of the number of matches each umpire / referee has officiated on my convener's sheet.
	I have entered the results and attendance / availabilities in to SPAWTZ.
	The summary sheet for this round has been completed and emailed to the IGSA Sport office and all originals will be sent via post to the IGSA Sport office ASAP.
Venue: _	
Date:	

Signature:

## IGSA Sport Netball Summary Sheet Round \_\_\_\_

Please **EMAIL RESULTS ASAP** & then post this in with the sign on sheets.

Venue: Mail to: LG1 56 Delhi Road Email info@igsa.nsw.edu.au 9888 9477 North Ryde NSW 2113 Phone Team A Score Team B Time Grade Score **Court 1** (Please circle winning team) 8.00am 9.00am 10.00am 11.00am Court 2 (Please circle winning team) 8.00am 9.00am 10.00am 11.00am Court 3 (Please circle winning team) 8.00am 9.00am 10.00am 11.00am Court 4 (Please circle winning team) 8.00am 9.00am 10.00am 11.00am

Comments:

### Safety & Risk Assessment Inspection Checklist for IGSA Sport Sporting Venues

5	1		
1. Name of	person conducting inspection:		
Mobile I	No:	Role - convener / umpire / other (specify):	
2. Date of Inspection:		3. Time of Inspection:	
4. Name of	Sporting Venue:	5. Sport being played:	
6. Safety A	udit Checklist: Please place a tick, cross or	N/A next to each item.	
Condition of	of Goals, Nets, Hoops etc		
	All fixtures are secure and sturdy		
	2	of pool (e.g. netball, basketball, water polo)	
	Are suitably padded e.g. netball		
	Are free of any sharp obtrusions		
	General condition is of a good standard		
	Any nets are free of holes e.g. hockey		
Condition of	of Playing Surface		
	Is free of any potholes		
	Is free of all trip and slip hazards		
	Surface does not have dangerous cracks e	e.g. tennis /basketball courts	
	Surface is not slippery		
	There are no tree roots over playing surfa	ice	
	There is no foreign matter on playing surface e.g. glass, sticks, rubbish		
	Appropriate line markings are visible		
	Surface is of a suitable standard and size	for secondary students	
_	of Surrounding Fences		
	All fences are secure and sturdy		
	There is adequate fencing around the ent	ire venue where appropriate	
	There are no sharp or dangerous objects	on or near fences	
	Fences are in good condition		
_	ange Room Facilities, Public Pavilions and a	Surrounding Spectator Areas	
	Facilities are suitably clean		
	No dangerous items are stored in pavilion		
	All areas are free of any trip or slip hazar	ds	
	All facilities in good condition		
	Any public seating is in good condition		
	There are no sharp or dangerous objects		
	There is no foreign matter on ground e.g.		
7. Please m	ake any comments that you feel are relevan	nt regarding the safety of your venue:	

8. Describe any action taken to remove or barricade any hazardous areas:

9. Hazards that need urgent attention: \_\_\_\_\_

\*\* Please take photos and email to IGSA Sport should you identify any hazards.

## Venue Convener's Declaration

This sheet must be **completed**, **signed and returned to IGSA Sport each round** by the venue convener.

**PLEASE NOTE THAT CONVENERS WILL NOT BE PAID** unless they have actioned and signed the following statement **each round and the sheet is returned to IGSA Sport**.

	that I (print name) have completed the	
following duties for today's round of matches:		
	A <b><u>pre-match risk and safety audit of the venue</u></b> and playing conditions has been conducted by both myself and the referees / umpires (if applicable) at the venue and will be returned to the IGSA Sport office with the weekly results.	
	Any identified hazards have been photographed and emailed to IGSA Sport.	
	I have displayed the <b>IGSA Sport Risk Warning</b> sign in a position that is visible to all participants, and spectators and officials.	
	I have confirmed that all officials have had a <b>WWC clearance</b> by IGSA Sport.	
	<u>Accident reports</u> have been completed and emailed to IGSA Sport office for all accidents that have occurred today.	
	<b>Incident reports</b> (e.g. breach of code of conduct) have been completed and returned to the IGSA Sport office for all incidents that have occurred today.	
	I have signed all umpire / referees' cards (if applicable) at my venue and recorded a copy of the number of matches each umpire / referee has officiated on my convener's sheet.	
	I have entered the results and attendance / availabilities in to SPAWTZ.	
	The summary sheet for this round has been completed and emailed to the IGSA Sport office and all originals will be sent via post to the IGSA Sport office ASAP.	
Venue: _		
Date:		

Signature: \_\_\_\_\_

## IGSA Sport Netball Summary Sheet Round \_\_\_\_

Please **EMAIL RESULTS ASAP** & then post this in with the sign on sheets.

Venue: Mail to: LG1 56 Delhi Road Email info@igsa.nsw.edu.au 9888 9477 North Ryde NSW 2113 Phone Team A Score Team B Time Grade Score **Court 1** (Please circle winning team) 8.00am 9.00am 10.00am 11.00am Court 2 (Please circle winning team) 8.00am 9.00am 10.00am 11.00am Court 3 (Please circle winning team) 8.00am 9.00am 10.00am 11.00am Court 4 (Please circle winning team) 8.00am 9.00am 10.00am 11.00am

Comments:

### Safety & Risk Assessment Inspection Checklist for IGSA Sport Sporting Venues

5	I	1 1 0
1. Name of	person conducting inspection:	
Mobile	No:	Role - convener / umpire / other (specify):
2. Date of I	nspection:	3. Time of Inspection:
4. Name of	Sporting Venue:	5. Sport being played:
6. Safety A	udit Checklist: <b>Please place a tick, cross o</b>	r N/A next to each item.
Condition	of Goals, Nets, Hoops etc	
	All fixtures are secure and sturdy	
	5	e of pool (e.g. netball, basketball, water polo)
	Are suitably padded e.g. netball	
	Are free of any sharp obtrusions	
	General condition is of a good standard	
	Any nets are free of holes e.g. hockey	
Condition	of Playing Surface	
	Is free of any potholes	
	Is free of all trip and slip hazards	
	Surface does not have dangerous cracks	e.g. tennis /basketball courts
	Surface is not slippery	
	There are no tree roots over playing sur	face
	There is no foreign matter on playing su	rface e.g. glass, sticks, rubbish
	Appropriate line markings are visible	
	Surface is of a suitable standard and size	e for secondary students
_	of Surrounding Fences	
	All fences are secure and sturdy	
	There is adequate fencing around the er	
	There are no sharp or dangerous objects	s on or near fences
Toilet / Ch:	Fences are in good condition ange Room Facilities, Public Pavilions and	Surrounding Spectator Areas
-	Facilities are suitably clean	
	No dangerous items are stored in pavilio	ons or change rooms
	All areas are free of any trip or slip haza	
	All facilities in good condition	
	Any public seating is in good condition	
	There are no sharp or dangerous objects	5
	There is no foreign matter on ground e.	
7. Please m	nake any comments that you feel are releva	

8. Describe any action taken to remove or barricade any hazardous areas:

9. Hazards that need urgent attention: \_\_\_\_\_

\*\* Please take photos and email to IGSA Sport should you identify any hazards.

## Venue Convener's Declaration

This sheet must be **completed**, **signed and returned to IGSA Sport each round** by the venue convener.

**PLEASE NOTE THAT CONVENERS WILL NOT BE PAID** unless they have actioned and signed the following statement **each round and the sheet is returned to IGSA Sport**.

I certify	that I (print name) have completed the
following	g duties for today's round of matches:
	A <u>pre-match risk and safety audit of the venue</u> and playing conditions has been conducted by both myself and the referees / umpires (if applicable) at the venue and will be returned to the IGSA Sport office with the weekly results.
	Any identified hazards have been photographed and emailed to IGSA Sport.
	I have displayed the <b>IGSA Sport Risk Warning</b> sign in a position that is visible to all participants, and spectators and officials.
	I have confirmed that all officials have had a <b>WWC clearance</b> by IGSA Sport.
	Accident reports have been completed and emailed to IGSA Sport office for all accidents that have occurred today.
	<b>Incident reports</b> (e.g. breach of code of conduct) have been completed and returned to the IGSA Sport office for all incidents that have occurred today.
	I have signed all umpire / referees' cards (if applicable) at my venue and recorded a copy of the number of matches each umpire / referee has officiated on my convener's sheet.
	I have entered the results and attendance / availabilities in to SPAWTZ.
	The summary sheet for this round has been completed and emailed to the IGSA Sport office and all originals will be sent via post to the IGSA Sport office ASAP.
Venue: _	
Date:	

Signature:

## IGSA Sport Netball Summary Sheet Round \_\_\_\_

Please **EMAIL RESULTS ASAP** & then post this in with the sign on sheets.

Venue: Mail to: LG1 56 Delhi Road Email info@igsa.nsw.edu.au 9888 9477 North Ryde NSW 2113 Phone Grade Team A Score Team B Time Score **Court 1** (Please circle winning team) 8.00am 9.00am 10.00am 11.00am Court 2 (Please circle winning team) 8.00am 9.00am 10.00am 11.00am Court 3 (Please circle winning team) 8.00am 9.00am 10.00am 11.00am Court 4 (Please circle winning team) 8.00am 9.00am 10.00am 11.00am

Comments:

### Safety & Risk Assessment Inspection Checklist for IGSA Sport Sporting Venues

5	· · · · ·	1 1 0
1. Name of	f person conducting inspection:	
Mobile	No:	Role - convener / umpire / other (specify):
2. Date of I	Inspection:	3. Time of Inspection:
4. Name of	f Sporting Venue:	5. Sport being played:
6. Safety A	Audit Checklist: <b>Please place a tick, cross o</b>	r N/A next to each item.
Condition	of Goals, Nets, Hoops etc	
	All fixtures are secure and sturdy	
	2	of pool (e.g. netball, basketball, water polo)
	Are suitably padded e.g. netball	
	Are free of any sharp obtrusions	
	General condition is of a good standard	
	Any nets are free of holes e.g. hockey	
Condition	of Playing Surface	
	Is free of any potholes	
	Is free of all trip and slip hazards	
	Surface does not have dangerous cracks	e.g. tennis /basketball courts
	Surface is not slippery	
	There are no tree roots over playing surf	ace
	There is no foreign matter on playing su	rface e.g. glass, sticks, rubbish
	Appropriate line markings are visible	
	Surface is of a suitable standard and size	e for secondary students
_	of Surrounding Fences	
	All fences are secure and sturdy	
	There is adequate fencing around the er	
	There are no sharp or dangerous objects	s on or near fences
	Fences are in good condition	Commence dia a Caracteria Among
_	ange Room Facilities, Public Pavilions and	Surrounding Spectator Areas
	Facilities are suitably clean	1
	No dangerous items are stored in pavilio	
	All areas are free of any trip or slip haza	ras
	All facilities in good condition	
	Any public seating is in good condition	
	There are no sharp or dangerous objects	
	There is no foreign matter on ground e.	
7. Please n	nake any comments that you feel are releva	ant regarding the safety of your venue:

8. Describe any action taken to remove or barricade any hazardous areas:

9. Hazards that need urgent attention: \_\_\_\_\_

\*\* Please take photos and email to IGSA Sport should you identify any hazards.

## Venue Convener's Declaration

This sheet must be **completed**, **signed and returned to IGSA Sport each round** by the venue convener.

**PLEASE NOTE THAT CONVENERS WILL NOT BE PAID** unless they have actioned and signed the following statement **each round and the sheet is returned to IGSA Sport**.

I certify	that I (print name) have completed the
following	g duties for today's round of matches:
	A <u>pre-match risk and safety audit of the venue</u> and playing conditions has been conducted by both myself and the referees / umpires (if applicable) at the venue and will be returned to the IGSA Sport office with the weekly results.
	Any identified hazards have been photographed and emailed to IGSA Sport.
	I have displayed the <b>IGSA Sport Risk Warning</b> sign in a position that is visible to all participants, and spectators and officials.
	I have confirmed that all officials have had a <b>WWC clearance</b> by IGSA Sport.
	Accident reports have been completed and emailed to IGSA Sport office for all accidents that have occurred today.
	<b>Incident reports</b> (e.g. breach of code of conduct) have been completed and returned to the IGSA Sport office for all incidents that have occurred today.
	I have signed all umpire / referees' cards (if applicable) at my venue and recorded a copy of the number of matches each umpire / referee has officiated on my convener's sheet.
	I have entered the results and attendance / availabilities in to SPAWTZ.
	The summary sheet for this round has been completed and emailed to the IGSA Sport office and all originals will be sent via post to the IGSA Sport office ASAP.
Venue: _	
Date:	

Signature:

## IGSA Sport Netball Summary Sheet Round \_\_\_\_

Please **EMAIL RESULTS ASAP** & then post this in with the sign on sheets.

Venue: Mail to: LG1 56 Delhi Road Email info@igsa.nsw.edu.au 9888 9477 North Ryde NSW 2113 Phone Team A Score Team B Time Grade Score **Court 1** (Please circle winning team) 8.00am 9.00am 10.00am 11.00am Court 2 (Please circle winning team) 8.00am 9.00am 10.00am 11.00am Court 3 (Please circle winning team) 8.00am 9.00am 10.00am 11.00am Court 4 (Please circle winning team) 8.00am 9.00am 10.00am 11.00am

Comments:

### Safety & Risk Assessment Inspection Checklist for IGSA Sport Sporting Venues

5	/ I	1 1 0
1. Name of	f person conducting inspection:	
Mobile	No: Re	ble - convener / umpire / other (specify):
2. Date of I	Inspection: 3.	Time of Inspection:
4. Name of	f Sporting Venue: 5.	Sport being played:
6. Safety A	Audit Checklist: <b>Please place a tick, cross or N</b>	A next to each item.
Condition of	of Goals, Nets, Hoops etc	
	All fixtures are secure and sturdy	
	Are permanently fixed to ground or side of	pool (e.g. netball, basketball, water polo)
	Are suitably padded e.g. netball	Food (0.8
	Are free of any sharp obtrusions	
	General condition is of a good standard	
	Any nets are free of holes e.g. hockey	
Condition of	of Playing Surface	
	Is free of any potholes	
	Is free of all trip and slip hazards	
	Surface does not have dangerous cracks e.g	. tennis /basketball courts
	Surface is not slippery	
	There are no tree roots over playing surface	
	There is no foreign matter on playing surfa-	ce e.g. glass, sticks, rubbish
	Appropriate line markings are visible	
	Surface is of a suitable standard and size fo	r secondary students
_	of Surrounding Fences	
	All fences are secure and sturdy	
	There is adequate fencing around the entire	
	There are no sharp or dangerous objects on	or near fences
	Fences are in good condition	
_	ange Room Facilities, Public Pavilions and Su	rrounding Spectator Areas
	Facilities are suitably clean	1
	No dangerous items are stored in pavilions	or change rooms
	All areas are free of any trip or slip hazards	
	All facilities in good condition	
	Any public seating is in good condition	
	There are no sharp or dangerous objects	
—	There is no foreign matter on ground e.g. g	, ,
7. Please m	nake any comments that you feel are relevant	regarding the safety of your venue:

8. Describe any action taken to remove or barricade any hazardous areas:

9. Hazards that need urgent attention: \_\_\_\_\_

\*\* Please take photos and email to IGSA Sport should you identify any hazards.

## Venue Convener's Declaration

This sheet must be **completed**, **signed and returned to IGSA Sport each round** by the venue convener.

**PLEASE NOTE THAT CONVENERS WILL NOT BE PAID** unless they have actioned and signed the following statement **each round and the sheet is returned to IGSA Sport**.

	that I (print name) have completed the
followin	g duties for today's round of matches:
	A <u>pre–match risk and safety audit of the venue</u> and playing conditions has been conducted by both myself and the referees / umpires (if applicable) at the venue and will be returned to the IGSA Sport office with the weekly results.
	Any identified hazards have been photographed and emailed to IGSA Sport.
	I have displayed the <b>IGSA Sport Risk Warning</b> sign in a position that is visible to all participants, and spectators and officials.
	I have confirmed that all officials have had a <b><u>WWC clearance</u></b> by IGSA Sport.
	<u>Accident reports</u> have been completed and emailed to IGSA Sport office for all accidents that have occurred today.
	<b>Incident reports</b> (e.g. breach of code of conduct) have been completed and returned to the IGSA Sport office for all incidents that have occurred today.
	I have signed all umpire / referees' cards (if applicable) at my venue and recorded a copy of the number of matches each umpire / referee has officiated on my convener's sheet.
	I have entered the results and attendance / availabilities in to SPAWTZ.
	The summary sheet for this round has been completed and emailed to the IGSA Sport office and all originals will be sent via post to the IGSA Sport office ASAP.
Venue: _	
Date:	

Signature:

## IGSA Sport Netball Summary Sheet Round \_\_\_\_

Please **EMAIL RESULTS ASAP** & then post this in with the sign on sheets.

Venue: Mail to: LG1 56 Delhi Road Email info@igsa.nsw.edu.au 9888 9477 North Ryde NSW 2113 Phone Team A Score Team B Time Grade Score **Court 1** (Please circle winning team) 8.00am 9.00am 10.00am 11.00am Court 2 (Please circle winning team) 8.00am 9.00am 10.00am 11.00am Court 3 (Please circle winning team) 8.00am 9.00am 10.00am 11.00am Court 4 (Please circle winning team) 8.00am 9.00am 10.00am 11.00am

Comments:

### Safety & Risk Assessment Inspection Checklist for IGSA Sport Sporting Venues

5	/ I	1 1 0
1. Name of	f person conducting inspection:	
Mobile	No: Re	ble - convener / umpire / other (specify):
2. Date of I	Inspection: 3.	Time of Inspection:
4. Name of	f Sporting Venue: 5.	Sport being played:
6. Safety A	Audit Checklist: <b>Please place a tick, cross or N</b>	A next to each item.
Condition of	of Goals, Nets, Hoops etc	
	All fixtures are secure and sturdy	
	Are permanently fixed to ground or side of	pool (e.g. netball, basketball, water polo)
	Are suitably padded e.g. netball	Food (0.8
	Are free of any sharp obtrusions	
	General condition is of a good standard	
	Any nets are free of holes e.g. hockey	
Condition of	of Playing Surface	
	Is free of any potholes	
	Is free of all trip and slip hazards	
	Surface does not have dangerous cracks e.g	. tennis /basketball courts
	Surface is not slippery	
	There are no tree roots over playing surface	
	There is no foreign matter on playing surfa-	ce e.g. glass, sticks, rubbish
	Appropriate line markings are visible	
	Surface is of a suitable standard and size fo	r secondary students
_	of Surrounding Fences	
	All fences are secure and sturdy	
	There is adequate fencing around the entire	
	There are no sharp or dangerous objects on	or near fences
	Fences are in good condition	
_	ange Room Facilities, Public Pavilions and Su	rrounding Spectator Areas
	Facilities are suitably clean	1
	No dangerous items are stored in pavilions	or change rooms
	All areas are free of any trip or slip hazards	
	All facilities in good condition	
	Any public seating is in good condition	
	There are no sharp or dangerous objects	
—	There is no foreign matter on ground e.g. g	, ,
7. Please m	nake any comments that you feel are relevant	regarding the safety of your venue:

8. Describe any action taken to remove or barricade any hazardous areas:

9. Hazards that need urgent attention: \_\_\_\_\_

\*\* Please take photos and email to IGSA Sport should you identify any hazards.

## Venue Convener's Declaration

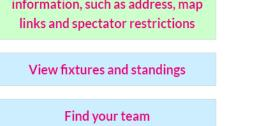
This sheet must be **completed**, **signed and returned to IGSA Sport each round** by the venue convener.

**PLEASE NOTE THAT CONVENERS WILL NOT BE PAID** unless they have actioned and signed the following statement **each round and the sheet is returned to IGSA Sport**.

	that I (print name) have completed the
followin	g duties for today's round of matches:
	A <u>pre–match risk and safety audit of the venue</u> and playing conditions has been conducted by both myself and the referees / umpires (if applicable) at the venue and will be returned to the IGSA Sport office with the weekly results.
	Any identified hazards have been photographed and emailed to IGSA Sport.
	I have displayed the <b>IGSA Sport Risk Warning</b> sign in a position that is visible to all participants, and spectators and officials.
	I have confirmed that all officials have had a <b><u>WWC clearance</u></b> by IGSA Sport.
	<u>Accident reports</u> have been completed and emailed to IGSA Sport office for all accidents that have occurred today.
	<b>Incident reports</b> (e.g. breach of code of conduct) have been completed and returned to the IGSA Sport office for all incidents that have occurred today.
	I have signed all umpire / referees' cards (if applicable) at my venue and recorded a copy of the number of matches each umpire / referee has officiated on my convener's sheet.
	I have entered the results and attendance / availabilities in to SPAWTZ.
	The summary sheet for this round has been completed and emailed to the IGSA Sport office and all originals will be sent via post to the IGSA Sport office ASAP.
Venue: _	
Date:	

Signature:

### 



IGSA Sport has a competition management system that allows venue conveners to enter the results and attendance directly in to Spawtz.

This is an easy way for schools, parents and players to be able to see the results over the weekend.

You should still forward a copy of the summary sheet via email as normal and pop all originals in the post.

#### Venue conveners have access to:

- Scores
- Attendance

#### Logging into Spawtz

Go to <u>https://igsasport.spawtz.com/Login.aspx</u> Login with the username and password provided by IGSA

A on https://igsasport	spawtz.com/Login.aspx	
igsa Sport	GO TO MAIN SITE >	
	Email address: organise@motio.com.au Password:  Remember me Forgotten your password? Login	

#### How to add scores to Fixtures

1. When you login to SPAWTZ, you should see the below screen. If not, please contact the IGSA office so they can check you have been "connected" to the correct venue & matches.

To enter results, simply click on the 'Quick Results' link in the top right corner of the fixtures list.

Spawtz					Logged in as Convenor Test Logo
					Quick results
Show fixtures from	15/12/20	21	to 29/12/2021		
Click on the edit fix	ture link nex	t to a fixture	to update that fixture's results. Click on	the edit stats link to update the statistics for that fixture.	
Date	Time	Division	Teams	Venue, Playing Area	Result
Sat 25/12/2021	8:00AM	S02	ABB01-Netball vs RAV01-Netball	Abbotsleigh Sports Hall , Abbotsleigh Indoor 1	😰 Edit 🏾 🕹 Stats
	8:00AM	S02	ASC01-Netball vs PYM02-Netball	Abbotsleigh Sports Hall , Abbotsleigh Indoor 2	😰 Edit 🏾 🕹 Stats
	8:00AM	S02	KAM01-Netball vs NEG01-Netball	Abbotsleigh Sports Hall , Abbotsleigh Indoor 3	🗹 Edit 🏾 🏖 Stats
	9:00AM	S02	KRB01-Netball vs MLC01-Netball	Abbotsleigh Sports Hall , Abbotsleigh Indoor 1	🕼 Edit 🏾 🕹 Stats
	9:00AM	S01	BRI01-Netball vs WEN01-Netball	Abbotsleigh Sports Hall , Abbotsleigh Indoor 2	🕑 Edit 🛛 🛃 Stats
	9:00AM	S01	LON01-Netball vs STC01-Netball	Abbotsleigh Sports Hall , Abbotsleigh Indoor 3	🕼 Edit 🏾 🕹 Stats
	10:00AM	S01	PLS01-Netball vs ROS01-Netball	Abbotsleigh Sports Hall , Abbotsleigh Indoor 1	🕑 Edit 🌲 Stats
	10:00AM	S01	PYM01-Netball vs QUE01-Netball	Abbotsleigh Sports Hall , Abbotsleigh Indoor 2	😰 Edit 🏾 🍰 Stats

2. This will open the quick results entry for all previously played fixtures at your venue/s.

IGSA Sport E	asketball	ID: 6			
IGSA Sp	ort Baskett	oall Required Results			
Date 06/12/2021	Time 4:30PM	Team 1 ABB01-Basketball	Result	Team 2 FRE06-Basketball	
06/12/2021	5:30PM	ABB02-Basketball	-	FRE01-Basketball	

3. Enter the results per team for each fixture in the results fields and click 'Update Results'

Spaw	/tz			Ass	oc of Heads of Independent Girls Schools NSW Admin Control Panel Logged in as Convenor Test Logout	
IGSA Sport B	asketball	ID: 6				
IGSA Spo	rt Basketk	call Required Results				
Date	Time	Team I	Result		eam 2	
06/12/2021	4:30PM	ABB01-Basketball			FRE06-Basketball	
06/12/2021	5:30PM	ABB02-Basketball	-		FRE01-Basketball	
					Update Results Close	

4. You can also update fixtures on an individual fixture basis by opening each fixture by clicking 'Edit' at the right of the fixture you want to update.

Show fixtures from			to 29/12/2021		Quick results
Click on the edit fi	xture link nex	t to a fixture	to update that fixture's results. Click on th	e edit stats link to update the statistics for that fixture. Venue, Playing Area	Result
Sat 25/12/2021	8:00AM	S02	ABB01-Netball vs RAV01-Netball	Abbotsleigh Sports Hall , Abbotsleigh Indoor 1	😰 Edit 🔓 Stats
	8:00AM	S02	ASC01-Netball vs PYM02-Netball	Abbotsleigh Sports Hall , Abbotsleigh Indoor 2	😰 Edit 🖕 Stats
	8:00AM	S02	KAM01-Netball vs NEG01-Netball	Abbotsleigh Sports Hall , Abbotsleigh Indoor 3	😰 Edit 🖕 Stats
	9:00AM	S02	KRB01-Netball vs MLC01-Netball	Abbotsleigh Sports Hall , Abbotsleigh Indoor 1	😰 Edit 🖕 Stats
	9:00AM	S01	BRI01-Netball vs WEN01-Netball	Abbotsleigh Sports Hall , Abbotsleigh Indoor 2	😰 Edit 🖕 Stats
	9:00AM	S01	LON01-Netball vs STC01-Netball	Abbotsleigh Sports Hall , Abbotsleigh Indoor 3	😰 Edit 🔑 Stats
	10:00AM	S01	PLS01-Netball vs ROS01-Netball	Abbotsleigh Sports Hall , Abbotsleigh Indoor 1	😰 Edit 🖕 Stats
	10:00AM	S01	PYM01-Netball vs QUE01-Netball	Abbotsleigh Sports Hall , Abbotsleigh Indoor 2	🕼 Edit 🖕 Stats

5. Scroll down to the Fixture details on the Details page.

Spawtz		Assoc of Heads	of Independent Girls Schools NSW Adu Logged in as igsa Sport Office Ver	
🛱 Fixtures				
MER01-Water Polo vs MON01-Wa	ter Polo 05/04/2025 9:15AM			
Details	IGSA Sport Water Polo - 2025 Term 1 - S01			
*① History	<ul> <li>Ashfield Pool, Ashfield Pool</li> <li>On 05/04/2025 at 9:15AM for 36 minutes</li> </ul>	<ul><li>Does not</li><li>Visible</li></ul>	t count towards standings	
Availabilities	Officials: igsa Sport Office Venue Convener			
	Home Team		Away Team	
	MER01-Water Polo	Enter results	MON01-Water Polo	
				Close

6. Click on "Enter results", enter the score and click "Save Changes".

MER01-Water Polo vs MON01-V	Water Polo 05/04/2025 9:15AM	
Details     History	IGSA Sport Water Polo - 2025 Term 1 - S01         Ashfield Pool, Ashfield Pool         On 05/04/2025 at 9:15AM for 36 minutes	<ul> <li>Does not count towards standings</li> <li>Visible</li> </ul>
<ul> <li>Availabilities</li> </ul>	Results entry	×
	MEROL Water Polo : (orfeit: )	0
		Save changes Close

7. Refer to the rules and guidelines to see what the f**orfeit match score should be for your sport**. Tick the box indicating it was a forfeit in the box next to the team that forfeited.

Results entry					×
	MER01-Water Polo : MON01-Water Polo :	7	(Forfeit: ) (Forfeit: )		
				Save changes	Close

8. Matches **cancelled due to a venue closure** should be recorded as a 0 – 0 score for all sports.

Results entry		×
	MER01-Water Polo : 0 (Forfeit: ) MON01-Water Polo : 0 (Forfeit: )	
		Save changes Close

9. To get back to enter more fixtures click 'Close' at the bottom of the page.

IGSA Sport staff will tick the box that says "Results from this fixture should not count towards standings" so that it is not included in the average of the points. Conveners will not be able to do this but may be asked a question about it.

#### How to mark attendance

Once you have entered the results, please mark the attendance i.e. who was there and signed on for each team / match.

Any players not on the list of "**Availabilities**", should clearly print their first and surname on the sheet and sign as normal. The IGSA staff will update these details once we receive the sheets back in the office.

1. Click on '**Availabilities'** on the left of the page.

/IER01-Water Polo vs MON01-W	ater Polo 05/04/2025 9:15AM			
<ul> <li>Details</li> <li>History</li> <li>Availabilities</li> </ul>	IGSA Sport Water Polo - 2025 Term 1 - 501 ◆ Ashfield Pool, Ashfield Pool ③ On 05/04/2025 at 9:15AM for 36 minutes Officials: igsa Sport Office Venue Convener	<ul><li>Does not count towards standings</li><li>Visible</li></ul>		
	Home Team MER01-Water Polo	Enter results	Away Team MON01-Water Polo	

2. Using the tick boxes on the right of the players names you can mark who played.

If all the team (or most) are in attendance, use the new feature and select the "played" button in the header for each team. You can then deselect any not in attendance.

<b>   </b> s	pawtz				Assoc of H	eads of Indep		Is NSW Admin Control Pe d in as Jenny Walton Log	
Dashb	oard Calendar	Leagues	Teams	Users	Email/SMS	Reports	Config		0
ABB14-Basketb	all vs RAV06-Ba	sketball	4/06/2022 8	8:00 AM at	Abbotsleigh	Gym, Abbots	leigh Gymnasium		
Details		ABB	14-Baske	tball					
🕄 History		Nar	ne		Role A	vailability		Updated Date	Playea
Availab	lition				<b>.</b> . T				-

**OR** you can go through the team and select each individual player.

				Logged in d	s Convenor Test Log
ABB01-Netball vs RAV01-Net	tball (Round 1) 25/12/2021 8:00	AM at Abbotsleigh Indo	oor 1, Abbotsleigh Sports Hall		
/ Details	ABB01-Netball				
History					
S History	Name	Role	Availability	Updated Date	Played
<ul> <li>Availabilities</li> </ul>					
	Student 10	Regular	Unknown	~	
	Student 104	Regular	Unknown	~	
	Student 109	Regular	Unknown	~	
	Student 118	Regular	Unknown	~	
	otation no	nogulai			
	Student 150	Regular	Unknown	~	
	Student 254	Regular	Unknown	× _	
	Sports Coordinator	Organiser	Unknown	~	
	Sports Organiser	Organiser	Unknown	~	

3. Once all players are marked for attendance scroll to the bottom of the page and click Save.

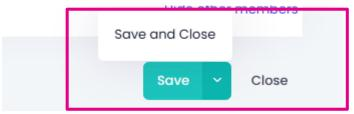
notails notails	ABB01-Netball					
3 History	Name	Role	Availability		Updated Date	Played
✓ Availabilities	Student 10	Regular	Unknown	~	opudied bate	
	Student 104	Regular	Unknown	~		0
	Student 109	Regular	Unknown	~		0
	Student 118	Regular	Unknown	~		
	Student 150	Regular	Unknown	~		
	Student 254	Regular	Unknown	~		
	Sports Coordinator	Organiser	Unknown	~	L	
	Sports Organiser	Organiser	Unknown	~		
	RAV01-Netball					
	Name Ro	ole Availab	ility	Updated Date	Played	l.
					<u>г</u>	_

4. **Regular fill ins:** You will not be able to enter any players who are not listed unless they have filled in for this team on a regular basis. Click on the button to "Show other members". This will show anyone else associated with that team that is not a "Regular" player.

Role	Availability	Updated Date	Played
Regular	Unknown 🗸		
		Show o	ther members

Role	Availability		Updated Date	Played
Regular	Unknown	~		
Stand In	Unknown	~		
Stand In	Unknown	~		
Regular	Unknown	~		
Regular	Unknown	~		
Stand In	Unknown	*		
Organiser	Unknown	~		
Regular	Unknown	~		
Regular	Unknown	~		
			Hide ot	her members

Once all players who played and who are available via this screen have been selected, press save and close at the bottom.



Proceed to the next match or log out.

### Spare Match (Sign On) Sheets

Each round, IGSA Sport will email the match sheets with all relevant details for the upcoming matches at your venue.

Enclosed are spare match sheets for the season.

You are responsible for filling out ALL match details correctly including; team names, grade, venue and results on the spare sheets provided.

The players must then print their name and sign beside it – the same way each round.

Also ensure that all names written on the sign on sheets are legible. If you can't read it we probably can't either.

Please remind the captains that they are to sign off the sheet **at the end of the match** once they have checked that the correct score and winner / loser has been recorded on the sign on sheet. This is important as should there be a discrepancy, the result that is written on the sheet and signed by both captains will be the one that stands!!

TEAM A:	SIGNATURES	DATE: TIME SCORE TEAM A
1	1	I
2	2	11 12 13 14 15 16 17 18 19 20 21 22 23 24 25 26 27 28 29 30
3	3	
5		31         32         33         34         35         36         37         38         39         40           41         42         43         44         45         46         47         48         49         50
6	5	51 52 53 54 55 56 57 58 59 60
7	7	61 62 63 64 65 66 67 68 69 70
/ 0	0	1 <sup>st</sup> Quarter
8	8	
9	9	2 <sup>nd</sup> Quarter
10	10	3 <sup>rd</sup> Quarter
11	11	FINAL SCORE
12	12	CAPTAIN'S SIGNATURES
13	13	CAPTAIN S SIGNATORES Captains should check the final score before
14	14	signing
15	15	TEAM A
16	16	TEAM B
17	17	
18	18	UMPIRE SIGNATURES
19	19	1
		2
ГЕАМ В	SIGNATURES	
1	1	FINAL RESULTS
2	2	SCORE
3	3	
4	4	WINNING TEAM
5	5	
6	6	LOSING TEAM
7	7	
8	8	SCORE TEAM B
9	9	1 2 3 4 5 6 7 8 9 10
10	10	11 12 13 14 15 16 17 18 19 20
11	11	21 22 23 24 25 26 27 28 29 30
12	12	31 32 33 34 35 36 37 38 39 40
13	13	41 42 43 44 45 46 47 48 49 50
14	14	51 52 53 54 55 56 57 58 59 60
15	15	61 62 63 64 65 66 67 68 69 70
16	16	1 <sup>st</sup> Quarter
	17	2 <sup>nd</sup> Quarter
17	1/	
17	18	3 <sup>rd</sup> Quarter

TEAM A:	SIGNATURES	DATE:TIME
1	1	
2	2	
3	2	
<u> </u>	4	31 32 33 34 35 36 37 38 39 40
5	5	41 42 43 44 45 46 47 48 49 50
6	6	51 52 53 54 55 56 57 58 59 60
7	7	61 62 63 64 65 66 67 68 69 70
8	8	1 <sup>st</sup> Quarter
9	9	2 <sup>nd</sup> Quarter
10	10	3 <sup>rd</sup> Quarter
10	10	FINAL SCORE
11	11	
12	12	CAPTAIN'S SIGNATURES
13	13	Captains should check the final score before
		signing TEAM A
15	15	
16	16	TEAM B
17	17	
18	18	UMPIRE SIGNATURES
19	19	1
		2
TEAM B	SIGNATURES	
1	1	FINAL RESULTS
2	2	SCORE
3	3	
4	4	WINNING TEAM
5	5	
6	6	LOSING TEAM
7	7	
8	8	SCORE TEAM B
9	9	1 2 3 4 5 6 7 8 9 10
10	10	11 12 13 14 15 16 17 18 19 20
11	11	21 22 23 24 25 26 27 28 29 30
12	12	31 32 33 34 35 36 37 38 39 40
13	13	41 42 43 44 45 46 47 48 49 50
14	14	51 52 53 54 55 56 57 58 59 60
15	15	61 62 63 64 65 66 67 68 69 70
16	16	1 <sup>st</sup> Quarter
17	17	2 <sup>nd</sup> Quarter
18	18	3 <sup>rd</sup> Quarter

'ENUE:	GRADE	DATE: TIME
TEAM A:	SIGNATURES	SCORE TEAM A
1	1	1 2 3 4 5 6 7 8 9 1
2	2	11 12 13 14 15 16 17 18 19 2
3	3	21 22 23 24 25 26 27 28 29 3
4	4	31 32 33 34 35 36 37 38 39 4
5	5	41 42 43 44 45 46 47 48 49 5
6	6	51 52 53 54 55 56 57 58 59 6
7	7	61 62 63 64 65 66 67 68 69 7
8	8	1 <sup>st</sup> Quarter
9	9	2 <sup>nd</sup> Quarter
10	10	3 <sup>rd</sup> Quarter
11	11	FINAL SCORE
12	12	
13	13	CAPTAIN'S SIGNATURES
14	14	Captains should check the final score before signing
15	15	TEAM A
16	16	TEAM B
17	17	
18	18	UMPIRE SIGNATURES
19	19	1
		2
TEAM B	SIGNATURES	
1	1	FINAL RESULTS
2	2	SCORE
3	3	
4	4	WINNING TEAM
5	5	
	e e e e e e e e e e e e e e e e e e e	
6	6	LOSING TEAM
6 7	-	LOSING TEAM
6 7 8	-	LOSING TEAM SCORE TEAM B
7	6	
7 8	6 7 8	SCORE TEAM B
7 8 9	6 7 8 9	SCORE TEAM B           1         2         3         4         5         6         7         8         9         1
7 8 9 10	6 7 8 9 10	SCORE TEAM B           1         2         3         4         5         6         7         8         9         1           11         12         13         14         15         16         17         18         19         2
7 8 9 10 11	6 7 8 9 10 11	SCORE TEAM B           1         2         3         4         5         6         7         8         9         1           11         12         13         14         15         16         17         18         19         2           21         22         23         24         25         26         27         28         29         3
7 8 9 10 11 12	6 7 8 9 10 11 12	SCORE TEAM B           1         2         3         4         5         6         7         8         9         1           11         12         13         14         15         16         17         18         19         2           21         22         23         24         25         26         27         28         29         3           31         32         33         34         35         36         37         38         39         4
7 8 9 10 11 12 13	6 7 8 9 10 11 12 13	SCORE TEAM B           1         2         3         4         5         6         7         8         9         1           11         12         13         14         15         16         17         18         19         2           21         22         23         24         25         26         27         28         29         3           31         32         33         34         35         36         37         38         39         4           41         42         43         44         45         46         47         48         49         5
7 8 9 10 11 12 13 14 15	6 7 8 9 10 11 12 13 14	SCORE TEAM B         1       2       3       4       5       6       7       8       9       1         11       12       13       14       15       16       17       18       19       2         21       22       23       24       25       26       27       28       29       3         31       32       33       34       35       36       37       38       39       4         41       42       43       44       45       46       47       48       49       5         51       52       53       54       55       56       57       58       59       6
7 8 9 10 11 12 13 14 15 16	6 7 8 9 10 11 12 13 14 15	SCORE TEAM B         1       2       3       4       5       6       7       8       9       1         11       12       13       14       15       16       17       18       19       2         21       22       23       24       25       26       27       28       29       3         31       32       33       34       35       36       37       38       39       4         41       42       43       44       45       46       47       48       49       5         51       52       53       54       55       56       57       58       59       6         61       62       63       64       65       66       67       68       69       7
7 8 9 10 11 12 13 14	6 7 8 9 10 11 12 13 14 15 16	SCORE TEAM B         1       2       3       4       5       6       7       8       9       1         11       12       13       14       15       16       17       18       19       2         21       22       23       24       25       26       27       28       29       3         31       32       33       34       35       36       37       38       39       4         41       42       43       44       45       46       47       48       49       5         51       52       53       54       55       56       57       58       59       6         61       62       63       64       65       66       67       68       69       7

'ENUE:	GRADE	DATE: TIME
TEAM A:	SIGNATURES	SCORE TEAM A
1	1	1 2 3 4 5 6 7 8 9 1
2	2	11 12 13 14 15 16 17 18 19 2
3	3	21 22 23 24 25 26 27 28 29 3
4	4	31 32 33 34 35 36 37 38 39 4
5	5	41 42 43 44 45 46 47 48 49 5
6	6	51 52 53 54 55 56 57 58 59 6
7	7	61 62 63 64 65 66 67 68 69 7
8	8	1 <sup>st</sup> Quarter
9	9	2 <sup>nd</sup> Quarter
10	10	3 <sup>rd</sup> Quarter
11	11	FINAL SCORE
12	12	
13	13	CAPTAIN'S SIGNATURES
14	14	Captains should check the final score before signing
15	15	TEAM A
16	16	TEAM B
17	17	
18	18	UMPIRE SIGNATURES
19	19	1
		2
TEAM B	SIGNATURES	
1	1	FINAL RESULTS
2	2	SCORE
3	3	
4	4	WINNING TEAM
5	5	
	e e e e e e e e e e e e e e e e e e e	
6	6	LOSING TEAM
6 7	-	LOSING TEAM
6 7 8	-	LOSING TEAM SCORE TEAM B
7	6	
7 8	6 7 8	SCORE TEAM B
7 8 9	6 7 8 9	SCORE TEAM B           1         2         3         4         5         6         7         8         9         1
7 8 9 10	6 7 8 9 10	SCORE TEAM B           1         2         3         4         5         6         7         8         9         1           11         12         13         14         15         16         17         18         19         2
7 8 9 10 11	6 7 8 9 10 11	SCORE TEAM B           1         2         3         4         5         6         7         8         9         1           11         12         13         14         15         16         17         18         19         2           21         22         23         24         25         26         27         28         29         3
7 8 9 10 11 12	6 7 8 9 10 11 12	SCORE TEAM B         1       2       3       4       5       6       7       8       9       1         11       12       13       14       15       16       17       18       19       2         21       22       23       24       25       26       27       28       29       3         31       32       33       34       35       36       37       38       39       4
7 8 9 10 11 12 13	6 7 8 9 10 11 12 13	SCORE TEAM B           1         2         3         4         5         6         7         8         9         1           11         12         13         14         15         16         17         18         19         2           21         22         23         24         25         26         27         28         29         3           31         32         33         34         35         36         37         38         39         4           41         42         43         44         45         46         47         48         49         5
7 8 9 10 11 12 13 14 15	6 7 8 9 10 11 12 13 14	SCORE TEAM B         1       2       3       4       5       6       7       8       9       1         11       12       13       14       15       16       17       18       19       2         21       22       23       24       25       26       27       28       29       3         31       32       33       34       35       36       37       38       39       4         41       42       43       44       45       46       47       48       49       5         51       52       53       54       55       56       57       58       59       6
7 8 9 10 11 12 13 14 15 16	6 7 8 9 10 11 12 13 14 15	SCORE TEAM B         1       2       3       4       5       6       7       8       9       1         11       12       13       14       15       16       17       18       19       2         21       22       23       24       25       26       27       28       29       3         31       32       33       34       35       36       37       38       39       4         41       42       43       44       45       46       47       48       49       5         51       52       53       54       55       56       57       58       59       6         61       62       63       64       65       66       67       68       69       7
7 8 9 10 11 12 13 14	6 7 8 9 10 11 12 13 14 15 16	SCORE TEAM B         1       2       3       4       5       6       7       8       9       1         11       12       13       14       15       16       17       18       19       2         21       22       23       24       25       26       27       28       29       3         31       32       33       34       35       36       37       38       39       4         41       42       43       44       45       46       47       48       49       5         51       52       53       54       55       56       57       58       59       6         61       62       63       64       65       66       67       68       69       7

### Spare Umpire Forms

Copies of all required forms are in this Conveners' Handbook.

You will find the umpire cards in the folder. If you require more cards please contact the IGSA Sport office by phone 9888 9477 or by **writing a note** on the round summary sheets.

#### NO CONVENER or umpire will be paid unless

- 1. If over 18, they have a WWC clearance as confirmed by IGSA Sport.
- 2. They have completed and returned to IGSA Sport:
  - ✓ A signed contract Acceptance of Offer signed
  - ✓ ATO Statement by a Supplier <u>(if not yet completed this calendar year)</u>
  - ✓ Contractor Detail form <u>(if not yet provided or details have changed</u>)

**Payments WILL NOT be made until all these forms have been forwarded and** they have completed an umpire card for the season. These cards will be reconciled to the matches played and the convener's game sheets after the final round.

**Umpire payments** made **during the Term** will be paid **based on information supplied on the correctly completed convener's game sheet forwarded**. Final umpire payments will only be paid once the final convener game sheet and the completed umpire cards have been received in the office and can be reconciled to matches played at that venue.

Please note that a delay in forwarding any of this information may delay payments for both conveners and umpires.

More copies are available on the IGSA Sport website under netball.



9 April 2025

	(Name)	
	(Address)	
	(Suburb, Post Code)	
Dear	(Name),	

We are pleased to engage you as a Netball Umpire with the Association of Heads of Independent Girls' Schools NSW trading as Independent Girls' Schools Association (**IGSA**), to officiate sports matches between the students of the various IGSA members' schools for the season (**Services**) on the terms and conditions contained in this letter.

# Details of engagement and payment

- Subject to any earlier termination under clause 12, your engagement is for a maximum period of 7 rounds in the Invitational season from Saturday 3 May to Saturday 21 June 2025 (Term), excluding 7 June due to a public holiday. Should your venue also be utilised in the Championship season, your engagement in this season would be for a maximum period of 9 rounds from Saturday 26 July to Saturday 20 September 2025 (Term).
- 2. You acknowledge that IGSA Sport does not warrant or represent that your engagement will continue beyond the Term. However, if for any reason, your engagement continues after expiry of the Term, then the terms of this letter of engagement will continue to apply.
- 3. The number of matches you are required to officiate each Saturday may vary depending on the draw for your venue. It is expected that you will attend all Saturday sessions, unless a previous arrangement has been made with the IGSA Sport Staff.
- 4. The maximum number of paid matches per round will be 4. You will be paid between \$25 and \$45 per match as per the table below. This rate is based on the information you have supplied IGSA Sport regarding your qualifications.

	\$25	\$35	\$40	\$45
	Unqualified but	Nat C or	Nat B	Nat A / AA
Netball	competent	District / Assoc.		
		Badge		

- 5. Providing we have received your correctly completed umpire's card by the advised deadline, payment will be made to you by instalments during the Term by electronic funds transfer (EFT) to your nominated bank account and may take up to **three** weeks. A payment confirmation remittance advice will be forwarded either to your email address or postal address.
- 6. Payment **will only be made after** IGSA Sport have completed a WWC check and your umpire card is received and reconciled to your venue convener's game sheet. It is your responsibility to ensure that you return all required documents to the IGSA Sport office in order for your payment to be processed.
- 7. If IGSA Sport does not require your services to umpire on a particular day or for a particular number of matches you will not be paid for the matches that you have not umpired.

Association of Heads of Independent Girls Schools' New South Wales Inc. Trading as Independent Girls' Schools (IGSA) ABN 81 660 358 175

#### Terms and conditions

- 8. You are required to provide the Services, with due care, skill and diligence and comply with all lawful and reasonable direction.
- 9. You are not to disclose any confidential information to a third party.
- 10. You may delegate the provision of part, or all, of the Services to another person in consultation with IGSA Sport.
- 11. In all matters relating to the Services you will be responsible to IGSA Sport. For practical purposes all communications (including any dispute resolution) should be directed to the IGSA Director of Sport, Mrs Kate Howitt.
- 12. IGSA can terminate your engagement:
  - (a) at any time on 1 day's notice or payment of fees in lieu of notice; and
  - (b) immediately without notice if you:
    - (i) breach any material provision of this agreement;
    - (ii) engage in any serious misconduct or any conduct likely, in the reasonable opinion of IGSA, to bring IGSA into disrepute;
    - (iii) if you give a false assurance under clause 16; or
    - (iv) if you do not provide the undertaking in clause 17 prior to commencing to provide the Services or provide a false undertaking.
- 13. You acknowledge that you provide the Services to IGSA as an independent contractor and that nothing in this letter constitutes a relationship of employer and employee, principal and agent or partnership between you and IGSA. IGSA will not be responsible for the provision of personal / carer's leave, annual leave or any other employment-related benefits. IGSA will maintain compulsory workers compensation insurance as required by law.
- 14. IGSA will maintain public liability insurance for claims arising out of your participation as a referee. You will be responsible for the payment of the excess (\$2500) for any claim arising wholly as a result of your conduct.
- 15. **If you are over 18**, your appointment is subject to a satisfactory Working with Children Check by the Office of Children's Guardian to comply with the following NSW legislation:
  - Child Protection (Working with Children) Act 2012
  - Child Protection (Working with Children) Regulation 2013
  - Child Protection Legislation Amendment Act 2015

If you are under 18 your appointment is subject to you providing IGSA with an undertaking in the form of Schedule 2 prior to the commencement of Services.

If you do not provide your WWC number or sign the undertaking prior to the commencement of Services or you provide a false undertaking, IGSA may terminate your engagement without notice.

#### Acceptance of this engagement

- 16. By accepting this engagement, you are taken to have given IGSA the assurance that you have the experience, qualifications and accreditations set out below:
  - (a) you are 16 years of age or older or if under 16, IGSA have approved your engagement and discussed the risk assessment with your parent or guardian.
  - (b) you have provided IGSA with your **WWC number** or signed the declaration in Schedule 2 if under 18;
  - (c) you have read and signed the attached **IGSA Child Safe Code of Conduct**.

(d) you are accredited to umpire through the relevant state sporting body or are working towards such accreditation or possess sufficient experience with the sport to be confident umpiring an IGSA Sport match.

If you (or your parent or guardian) cannot give these assurances, you should not sign the acceptance. If you sign the acceptance when you are not in a position to give such assurance and an assurance is found to be false or inaccurate, IGSA may terminate your engagement without notice.

If you are **under 18 years of age and your parent or guardian warrants that you have suitable qualifications and experience**, your parent or guardian accepts this engagement and its terms on your behalf.

- 17. You acknowledge that IGSA strongly recommends that all umpires and conveners hold a current first aid certificate.
- 18. **Enclosed** with this letter is the IGSA Sport Code of Conduct incorporating the IGSA Harassment Policy and Risk Warning. By signing the acceptance of engagement, you (your parent or guardian) are confirming that you have read these documents and agree to abide by their terms.

### Other documents required

- 19. Finally, please complete the enclosed "Statement by Supplier" form for taxation purposes, and the "Payment via Electronic Funds Transfer" form. Completed forms must be returned to the IGSA Sport office with the signed acceptance page of this letter **prior to** you commencing to provide the Services.
- 20. Any personal information will be used to verify your WWC clearance and for payment purposes only. Please refer to the IGSA website for a copy of the Privacy Policy.

Please indicate your acceptance of these terms by signing the attached acceptance of this letter of engagement and returning it to the IGSA Sport office at LG1 56 Delhi Road, North Ryde NSW 2113, together with the other documents required. If you are <u>under 18</u> years of age, your parent or guardian will also need to sign.

Yours sincerely

Kate Howitt

Kate Howitt IGSA Director of Sport

# SCHEDULE 1 – Statement of Services

# IGSA Sport Netball Umpire

IGSA Sport Netball Umpires are responsible for officiating at IGSA Sport inter-school matches in accordance with the Netball Australia rules, and additional IGSA Sport Rules & Guidelines (see website).

Umpires must:

- Provide your name, date of birth and WWC number to IGSA Sport **<u>BEFORE</u>** commencing umpiring to ensure that you are eligible to officiate under the WWC clause of this contract.
- Complete and return all contracts and forms as required prior to the start of officiating.
- Report to the venue on time and dressed appropriately.
- Conduct a risk and safety inspection of the playing surface prior to the match and determine whether playing conditions are safe and suitable. If in doubt, speak with the Venue Convener.
- Liaise with the Venue Convener regarding any rule changes, pitch safety checks and other issues.
- Ensure that all mandatory safety equipment rules are observed. If these rules are breached then play must not commence or continue.
- Ensure that no girls are wearing jewellery.
- Be familiar with and implement the IGSA Sport Code of Conduct and the IGSA Harassment Policy (see website <a href="https://igsa.nsw.edu.au/">https://igsa.nsw.edu.au/</a>).
- Checking the venue status by accessing either:

### IGSA Sport competition website: https://igsasport.spawtz.com/

- If you are already at your venue and conditions become dangerous, suspend play and speak with your venue convener.
- Follow the steps below should an accident occur during the match:
  - 1. blow time out and assess the situation
  - 2. reassure the injured girl
  - 3. seek help staff member, team manager, parent
  - 4. re-commence play at an appropriate time.

# SCHEDULE 2 – Contractor Personnel Undertaking (if UNDER 18)

The Association of Heads of Independent Girls' Schools NSW trading as Independent Girls' Schools Association (**IGSA**), requires that all contractors under 18 provide the undertaking set out below.

### 1. Undertaking

- 1.1. I undertake to IGSA that:
  - (a) I am not a Disqualified Person;
  - (b) none of the Assessment Requirement Triggers apply to me;
  - (c) I am not subject to an interim bar on engaging in child related work under section 17 of the WWC Act and I have not had an application for a Working with Children Check Clearance refused;
  - (d) I have not had any previous employment or engagement terminated on the grounds that I engaged in any Reportable Conduct and/or sex offence or any misconduct that may involve Reportable Conduct and/or a sex offence;
  - (e) I have not retired or resigned from any previous employment or engagement following allegations that I engaged in any Reportable Conduct and/or sex offence or any misconduct that may involve Reportable Conduct and / or a sex offence;
  - (f) I have never been charged with engaging in any Reportable Conduct and/or sex offence;
  - (g) I am not currently the subject of allegations that I engaged in Reportable Conduct and/or sex offence or any misconduct that may involve Reportable Conduct and/or a sex offence;
  - (h) I have never been the subject of allegations of any Reportable Conduct and/or sex offence or any misconduct that may involve Reportable Conduct and/or a sex offence;
  - (i) I will not engage in any Reportable Conduct and/or sex offence; and
  - (j) I have not been the subject of proceedings commenced for any of the offences specified in Item 1(3) of Schedule 1 of the WWC Act (whatever the outcome of those proceedings).1
- 1.2. If you cannot give the undertaking set out above, you should not sign this Undertaking. You may, however, wish to speak with the **Executive Officer** about the relevant occurrence.

# 2. Definitions

In this Undertaking:

- (a) **"Assessment Requirement Trigger"** means an offence or finding of misconduct involving children, as defined in Schedule 1 of the WWC Act.2
- (b) **"Child related work"** means work as defined in section 6 of the WWC Act3 and further defined in Part 2 of the Child Protection (Working with Children) Regulation 2013. 4
- (c) **"Children's Guardian"** means the Children's Guardian appointed under section 178 of the Children and Young Persons (Care and Protection) Act 1998.
- (d) **"Disqualified Person"** means a person who has been convicted of, or against whom proceedings have been commenced for, a disqualifying offence. A list of disqualifying offences is at Item 1 of Schedule 2 of the WWC Act.5
- (e) **"Reportable Conduct"** means:
  - (i) any sexual offence, or sexual misconduct, committed against, with or in the presence of a child (including grooming of a child, child pornography offences or an offence involving child abuse material);
  - (ii) any assault, ill treatment or neglect of a child; or

<sup>&</sup>lt;sup>1</sup> This may be found at: <u>http://www.austlii.edu.au/au/legis/nsw/consol\_act/cpwca2012388/sch1.html</u>

<sup>&</sup>lt;sup>2</sup> This may be found at: <u>http://www.austlii.edu.au/au/legis/nsw/consol\_act/cpwca2012388/sch1.html</u>

<sup>&</sup>lt;sup>3</sup> This may be found at: <u>http://www.austlii.edu.au/au/legis/nsw/consol\_act/cpwca2012388/s6.html#child-related\_work</u>

<sup>&</sup>lt;sup>4</sup> This may be found at: <u>http://www.austlii.edu.au/au/legis/nsw/consol\_reg/cpwcr2013479/</u>

<sup>&</sup>lt;sup>5</sup> This may be found at: <u>http://www.austlii.edu.au/au/legis/nsw/consol\_act/cpwca2012388/sch2.html</u>

(iii) any behaviour that causes psychological harm to a child,

whether or not, in any case, with the consent of the child.

Reportable Conduct does not extend to:

- (i) conduct that is reasonable for the purposes of the discipline, management or care of children, having regard to the age, maturity, health or other characteristics of the children and to any relevant codes of conduct or professional standards, or
- (ii) the use of physical force that, in all the circumstances, is trivial or negligible, but only if the matter is to be investigated and the result of the investigation recorded under workplace employment procedures, or
- (iii) conduct of a class or kind exempted from being reportable conduct by the Ombudsman, except where there is an alleged pattern or repeated instances of such conduct.

Note: Examples of conduct that would not constitute "reportable conduct" include (without limitation), touching a child in order to attract a child's attention, to guide a child or to comfort a distressed child; a school teacher raising his or her voice in order to attract attention or to restore order in the classroom; and conduct that is established to be accidental.

- (f) **"WWC Act"** means the Child Protection (Working with Children) Act 2012 (NSW).
- (g) **"Working with Children Check Clearance"** means an authorisation from the Children's Guardian to engage in child related work in accordance with the WWC Act.

Umpire's Signature	Parent or Guardian's Signature
Print Name	Print Name
Date	



# IGSA Sport Umpire – Acceptance of Offer

	Netball Umpire at	
Nar		Venue
I confirm t April 2025.	hat I have had the opportunity to consider and discuss the letter	of offer of engagement dated 9
disability of	edge that sporting activities are dangerous and may result in per or death and resultant economic loss or property damage. I and at my own risk.	
	GSA from liability for any personal injury, disability, or loss or data articipation in the sporting activity as a referee.	mage to property I suffer arising
I confirm t	hat (please delete whichever is not applicable)	
	my qualification is:	-
	of	Umpires' Association or
	I currently hold no formal qualifications.	
I confirm t	hat (please delete whichever is not applicable)	
	I am under 18 and have completed Schedule 2 or	
	I am over 18 and my Working with Children (WWC) number is:	
I accept th	e offer of engagement on the conditions set out in the letter.	
Signature:		Date:
If under 18	, a parent or guardian must also accept the offer:	
Parent / Gu	ardian Signature:	_ Date:

Association of Heads of Independent Girls Schools' New South Wales Inc. Trading as Independent Girls' Schools (IGSA) ABN 81 660 358 175



# Child -Safe Code of Conduct

All paid and unpaid staff and contractors, including volunteers, conveners and umpires of IGSA are responsible for the safety and wellbeing of children and young people who engage with IGSA. All paid and unpaid staff and contractors are expected to act in accordance with this Code of Conduct in their physical and online interactions with children and young people under the age of 18 years.

### They will:

- Act in accordance with IGSA's Code of Conduct policies and procedures at all times.
- Behave respectfully, courteously and ethically towards children and their families and towards other staff and contractors.
- Listen and respond to the views and concerns of children, particularly if they communicate (verbally or non-verbally) that they do not feel safe or well.
- Promote the human rights, safety and wellbeing of all children in IGSA.
- Demonstrate appropriate personal and professional boundaries.
- Consider and respect the diverse backgrounds and needs of children.
- Create an environment that promotes and enables children's participation and is welcoming, culturally safe and inclusive for all children and their families.
- Identify and mitigate risks to children's safety and wellbeing.
- Respond to any concerns or complaints of child harm or abuse promptly.
- Report all suspected or disclosed child harm or abuse as required by IGSA's policy.

# They will NOT:

- Engage in any unlawful activity with or in relation to a child.
- Engage in any activity that is likely to physically, sexually or emotionally harm a child.
- Unlawfully discriminate against any child or their family members.
- Be alone with a child unnecessarily.
- Arrange personal contact, including online contact, with children I am working with for a purpose unrelated to IGSA's activities.
- Disclose personal or sensitive information about a child, including images of a child, unless the child and their parent or legal guardian consent or unless I am required to do so by IGSA's policy and procedure on reporting.
- Use inappropriate language in the presence of children, or show or provide children with access to inappropriate images or material.
- Work with children while under the influence of alcohol or prohibited drugs.
- Ignore or disregard any suspected or disclosed child harm or abuse.

Association of Heads of Independent Girls Schools' New South Wales Inc. Trading as Independent Girls' Schools (IGSA) ABN 81 660 358 175



If they think this Code of Conduct has been breached by another person in IGSA they will:

- Act to prioritise the best interests of children.
- Take actions promptly to ensure that children are safe.
- Promptly report any concerns to IGSA's Executive Officer or another manager or leader in IGSA.
- Follow IGSA's policies and procedures for receiving and responding to complaints and concerns.

I agree to abide by this Child Safe Code of Conduct during my association with IGSA.

I understand that breaches of this Code of Conduct may lead to disciplinary action or termination of my contract with IGSA.

Signature

Full name

Date

Association of Heads of Independent Girls Schools' New South Wales Inc. Trading as Independent Girls' Schools (IGSA) ABN 81 660 358 175

LGI 56 Delhi Rd North Ryde NSW 2113 https://igsa.nsw.edu.au/ 02 9888 9477

# Statement by a Supplier

Complete this statement if you:

- are an individual or a business
- have supplied goods or services to another enterprise (the payer), and
- are not required to quote an Australia business number (ABN).

#### HOW TO COMPLETE THE STATEMENT

- Print clearly in BLOCK LETTERS using a black pen only.
- Use BLOCK LETTERS S M I T H S T
- Place 🗷 in ALL applicable boxes

# Please complete Sections A & B

# Section A: Supplier details

1. Your name? (Please clearly print your name)

2. Your address? (Please clearly print your residential address)

	Suburb/town	State/Territory Postcode
•	Your reason/s for not quoting an ABN? Place	🗙 in the appropriate box/es.
]	The payer is not making the payment in the course of carrying on an enterprise in Australia.	The supplier is an individual and has given the payer a written statement to the effect that the supply:
	The supplier is an individual aged under 18 years and the payment does not exceed \$350 a week.	is made in the course or furtherance of an activity done as a private recreational pursuit or hobby, or
	The payment does not exceed \$75, excluding any goods and services tax (GST).	is wholly of a private or domestic nature (from the supplier's perspective).
	The supply that the payment relates to is wholly input taxed.	
	The supply is made by an individual or partnership without a reasonable expectation of profit or gain.	
	The supplier is not entitled to an ABN as they are not carrying on an enterprise in Australia. The whole of the payment is exempt income for the supplier.	

# Section B: Declaration Please note <u>YOU</u> must complete this section

Under pay as you go (PAYG) legislation and guidelines administered by the Australian Tax Office, the named supplier is not quoting an ABN for the current and future supply of goods or services for the reason or reasons indicated.

Name of supplier (or authorised person)

(Please clearly print your name)

Signature of supplier (or authorised person)

Daytime phone number

#### Penalties apply for deliberately making a false or misleading statement.

**Do not send this statement to the Tax Office.** Give the completed statement to any payer that you are supplying goods or services to. The payer must keep this document with other records relating to the supply for 5 years

Payers can check ABN records of suppliers by visiting **abr.business.gov.au** or phoning **13 72 26,** 24 hours a day, 7 days a week.

Date



# **Contractor Details Form**

IGSA will make payment for your services via Electronic Funds Transfer (EFT) to your nominated bank account. Payment may take up to 4 weeks after all paperwork including this form, the signed referee cards and convener sheets have been received and reconciled.

Please complete this form (noting that it is your responsibility to provide us with all of your correct information) & return it by either via mail or email to info@igsa.nsw.edu.au.

Name	
Date of Birth	Gender
Contact Phone Number	
Residential Address	
Suburb	Postcode
Email	
Superannuation Fund	
Super Fund Member No.	

# BANK ACCOUNT INFORMATION (if not already provided this calendar year)

Please use bank & remittance email details previously provided this year (tick box)

Bank Account Holder	
Bank / Institution	
BSB (6 Digits)	Account No. (Max 9 Digits)

NEXT OF KIN\*\*\*We are required to maintain a list of next of kin of all our independent contractors. This is held in a secure location that only IGSA personnel are able to access. Please provide the following details:

Emergency Contact

Their Contact Number \_\_\_\_\_ or \_\_\_\_\_

Your Signature \_\_\_\_\_ Date \_\_\_\_\_

Association of Heads of Independent Girls Schools' New South Wales Inc. Trading as Independent Girls' Schools (IGSA) ABN 81 660 358 175

LG1 56 Delhi Rd North Ryde NSW 2113 https://igsa.nsw.edu.au/ 02 9888 9477



9 April 2025

	(Name)	
	(Address)	
	(Suburb, Post Code)	
Dear	(Name),	

We are pleased to engage you as a Netball Umpire with the Association of Heads of Independent Girls' Schools NSW trading as Independent Girls' Schools Association (**IGSA**), to officiate sports matches between the students of the various IGSA members' schools for the season (**Services**) on the terms and conditions contained in this letter.

# Details of engagement and payment

- Subject to any earlier termination under clause 12, your engagement is for a maximum period of 7 rounds in the Invitational season from Saturday 3 May to Saturday 21 June 2025 (Term), excluding 7 June due to a public holiday. Should your venue also be utilised in the Championship season, your engagement in this season would be for a maximum period of 9 rounds from Saturday 26 July to Saturday 20 September 2025 (Term).
- 2. You acknowledge that IGSA Sport does not warrant or represent that your engagement will continue beyond the Term. However, if for any reason, your engagement continues after expiry of the Term, then the terms of this letter of engagement will continue to apply.
- 3. The number of matches you are required to officiate each Saturday may vary depending on the draw for your venue. It is expected that you will attend all Saturday sessions, unless a previous arrangement has been made with the IGSA Sport Staff.
- 4. The maximum number of paid matches per round will be 4. You will be paid between \$25 and \$45 per match as per the table below. This rate is based on the information you have supplied IGSA Sport regarding your qualifications.

	\$25	\$35	\$40	\$45
	Unqualified but	Nat C or	Nat B	Nat A / AA
Netball	competent	District / Assoc.		
		Badge		

- 5. Providing we have received your correctly completed umpire's card by the advised deadline, payment will be made to you by instalments during the Term by electronic funds transfer (EFT) to your nominated bank account and may take up to **three** weeks. A payment confirmation remittance advice will be forwarded either to your email address or postal address.
- 6. Payment **will only be made after** IGSA Sport have completed a WWC check and your umpire card is received and reconciled to your venue convener's game sheet. It is your responsibility to ensure that you return all required documents to the IGSA Sport office in order for your payment to be processed.
- 7. If IGSA Sport does not require your services to umpire on a particular day or for a particular number of matches you will not be paid for the matches that you have not umpired.

Association of Heads of Independent Girls Schools' New South Wales Inc. Trading as Independent Girls' Schools (IGSA) ABN 81 660 358 175

#### Terms and conditions

- 8. You are required to provide the Services, with due care, skill and diligence and comply with all lawful and reasonable direction.
- 9. You are not to disclose any confidential information to a third party.
- 10. You may delegate the provision of part, or all, of the Services to another person in consultation with IGSA Sport.
- 11. In all matters relating to the Services you will be responsible to IGSA Sport. For practical purposes all communications (including any dispute resolution) should be directed to the IGSA Director of Sport, Mrs Kate Howitt.
- 12. IGSA can terminate your engagement:
  - (a) at any time on 1 day's notice or payment of fees in lieu of notice; and
  - (b) immediately without notice if you:
    - (i) breach any material provision of this agreement;
    - (ii) engage in any serious misconduct or any conduct likely, in the reasonable opinion of IGSA, to bring IGSA into disrepute;
    - (iii) if you give a false assurance under clause 16; or
    - (iv) if you do not provide the undertaking in clause 17 prior to commencing to provide the Services or provide a false undertaking.
- 13. You acknowledge that you provide the Services to IGSA as an independent contractor and that nothing in this letter constitutes a relationship of employer and employee, principal and agent or partnership between you and IGSA. IGSA will not be responsible for the provision of personal / carer's leave, annual leave or any other employment-related benefits. IGSA will maintain compulsory workers compensation insurance as required by law.
- 14. IGSA will maintain public liability insurance for claims arising out of your participation as an umpire. You will be responsible for the payment of the excess (\$2500) for any claim arising wholly as a result of your conduct.
- 15. **If you are over 18**, your appointment is subject to a satisfactory Working with Children Check by the Office of Children's Guardian to comply with the following NSW legislation:
  - Child Protection (Working with Children) Act 2012
  - Child Protection (Working with Children) Regulation 2013
  - Child Protection Legislation Amendment Act 2015

If you are under 18 your appointment is subject to you providing IGSA with an undertaking in the form of Schedule 2 prior to the commencement of Services.

If you do not provide your WWC number or sign the undertaking prior to the commencement of Services or you provide a false undertaking, IGSA may terminate your engagement without notice.

#### Acceptance of this engagement

- 16. By accepting this engagement, you are taken to have given IGSA the assurance that you have the experience, qualifications and accreditations set out below:
  - (a) you are 16 years of age or older or if under 16, IGSA have approved your engagement and discussed the risk assessment with your parent or guardian.
  - (b) you have provided IGSA with your **WWC number** or signed the declaration in Schedule 2 if under 18;
  - (c) you have read and signed the attached **IGSA Child Safe Code of Conduct**.

(d) you are accredited to umpire through the relevant state sporting body or are working towards such accreditation or possess sufficient experience with the sport to be confident umpiring an IGSA Sport match.

If you (or your parent or guardian) cannot give these assurances, you should not sign the acceptance. If you sign the acceptance when you are not in a position to give such assurance and an assurance is found to be false or inaccurate, IGSA may terminate your engagement without notice.

If you are **under 18 years of age and your parent or guardian warrants that you have suitable qualifications and experience**, your parent or guardian accepts this engagement and its terms on your behalf.

- 17. You acknowledge that IGSA strongly recommends that all umpires and conveners hold a current first aid certificate.
- 18. **Enclosed** with this letter is the IGSA Sport Code of Conduct incorporating the IGSA Harassment Policy and Risk Warning. By signing the acceptance of engagement, you (your parent or guardian) are confirming that you have read these documents and agree to abide by their terms.

### Other documents required

- 19. Finally, please complete the enclosed "Statement by Supplier" form for taxation purposes, and the "Payment via Electronic Funds Transfer" form. Completed forms must be returned to the IGSA Sport office with the signed acceptance page of this letter **prior to** you commencing to provide the Services.
- 20. Any personal information will be used to verify your WWC clearance and for payment purposes only. Please refer to the IGSA website for a copy of the Privacy Policy.

Please indicate your acceptance of these terms by signing the attached acceptance of this letter of engagement and returning it to the IGSA Sport office at LG1 56 Delhi Road, North Ryde NSW 2113, together with the other documents required. If you are <u>under 18</u> years of age, your parent or guardian will also need to sign.

Yours sincerely

Kate Howitt

Kate Howitt IGSA Director of Sport

# SCHEDULE 1 – Statement of Services

# IGSA Sport Netball Umpire

IGSA Sport Netball Umpires are responsible for officiating at IGSA Sport inter-school netball matches in accordance with the Netball Australia rules, and additional IGSA Sport Rules & Guidelines (see website).

Umpires must:

- Provide your name, date of birth and WWC number to IGSA Sport **<u>BEFORE</u>** commencing umpiring to ensure that you are eligible to officiate under the WWC clause of this contract.
- Complete and return all contracts and forms as required prior to the start of officiating.
- Report to the venue on time and dressed appropriately.
- Conduct a risk and safety inspection of the playing surface prior to the match and determine whether playing conditions are safe and suitable. If in doubt, speak with the Venue Convener.
- Liaise with the Venue Convener regarding any rule changes, pitch safety checks and other issues.
- Ensure that all mandatory safety equipment rules are observed. If these rules are breached then play must not commence or continue.
- Ensure that no girls are wearing jewellery.
- Be familiar with and implement the IGSA Sport Code of Conduct and the IGSA Harassment Policy (see website <a href="https://igsa.nsw.edu.au/">https://igsa.nsw.edu.au/</a>).
- Checking the venue status by accessing either:

#### IGSA Sport competition website: https://igsasport.spawtz.com/

- If you are already at your venue and conditions become dangerous, suspend play and speak with your venue convener.
- Follow the steps below should an accident occur during the match:
  - 1. blow time out and assess the situation
  - 2. reassure the injured girl
  - 3. seek help staff member, team manager, parent
  - 4. re-commence play at an appropriate time.

# SCHEDULE 2 – Contractor Personnel Undertaking (if UNDER 18)

The Association of Heads of Independent Girls' Schools NSW trading as Independent Girls' Schools Association (**IGSA**), requires that all contractors under 18 provide the undertaking set out below.

### 1. Undertaking

- 1.1. I undertake to IGSA that:
  - (a) I am not a Disqualified Person;
  - (b) none of the Assessment Requirement Triggers apply to me;
  - (c) I am not subject to an interim bar on engaging in child related work under section 17 of the WWC Act and I have not had an application for a Working with Children Check Clearance refused;
  - (d) I have not had any previous employment or engagement terminated on the grounds that I engaged in any Reportable Conduct and/or sex offence or any misconduct that may involve Reportable Conduct and/or a sex offence;
  - (e) I have not retired or resigned from any previous employment or engagement following allegations that I engaged in any Reportable Conduct and/or sex offence or any misconduct that may involve Reportable Conduct and / or a sex offence;
  - (f) I have never been charged with engaging in any Reportable Conduct and/or sex offence;
  - (g) I am not currently the subject of allegations that I engaged in Reportable Conduct and/or sex offence or any misconduct that may involve Reportable Conduct and/or a sex offence;
  - (h) I have never been the subject of allegations of any Reportable Conduct and/or sex offence or any misconduct that may involve Reportable Conduct and/or a sex offence;
  - (i) I will not engage in any Reportable Conduct and/or sex offence; and
  - (j) I have not been the subject of proceedings commenced for any of the offences specified in Item 1(3) of Schedule 1 of the WWC Act (whatever the outcome of those proceedings).6
- 1.2. If you cannot give the undertaking set out above, you should not sign this Undertaking. You may, however, wish to speak with the **Executive Officer** about the relevant occurrence.

# 2. Definitions

In this Undertaking:

- (a) **"Assessment Requirement Trigger"** means an offence or finding of misconduct involving children, as defined in Schedule 1 of the WWC Act.7
- (b) **"Child related work"** means work as defined in section 6 of the WWC Act8 and further defined in Part 2 of the Child Protection (Working with Children) Regulation 2013. 9
- (c) **"Children's Guardian"** means the Children's Guardian appointed under section 178 of the Children and Young Persons (Care and Protection) Act 1998.
- (d) **"Disqualified Person"** means a person who has been convicted of, or against whom proceedings have been commenced for, a disqualifying offence. A list of disqualifying offences is at Item 1 of Schedule 2 of the WWC Act.10
- (e) **"Reportable Conduct"** means:
  - (i) any sexual offence, or sexual misconduct, committed against, with or in the presence of a child (including grooming of a child, child pornography offences or an offence involving child abuse material);
  - (ii) any assault, ill treatment or neglect of a child; or

<sup>&</sup>lt;sup>6</sup> This may be found at: <u>http://www.austlii.edu.au/au/legis/nsw/consol\_act/cpwca2012388/sch1.html</u>

<sup>&</sup>lt;sup>7</sup> This may be found at: <u>http://www.austlii.edu.au/au/legis/nsw/consol\_act/cpwca2012388/sch1.html</u>

<sup>&</sup>lt;sup>8</sup> This may be found at: <u>http://www.austlii.edu.au/au/legis/nsw/consol\_act/cpwca2012388/s6.html#child-related\_work</u>

<sup>&</sup>lt;sup>9</sup> This may be found at: <u>http://www.austlii.edu.au/au/legis/nsw/consol\_reg/cpwcr2013479/</u>

<sup>&</sup>lt;sup>10</sup> This may be found at: <u>http://www.austlii.edu.au/au/legis/nsw/consol\_act/cpwca2012388/sch2.html</u>

(iii) any behaviour that causes psychological harm to a child,

whether or not, in any case, with the consent of the child.

Reportable Conduct does not extend to:

- (i) conduct that is reasonable for the purposes of the discipline, management or care of children, having regard to the age, maturity, health or other characteristics of the children and to any relevant codes of conduct or professional standards, or
- (ii) the use of physical force that, in all the circumstances, is trivial or negligible, but only if the matter is to be investigated and the result of the investigation recorded under workplace employment procedures, or
- (iii) conduct of a class or kind exempted from being reportable conduct by the Ombudsman, except where there is an alleged pattern or repeated instances of such conduct.

Note: Examples of conduct that would not constitute "reportable conduct" include (without limitation), touching a child in order to attract a child's attention, to guide a child or to comfort a distressed child; a school teacher raising his or her voice in order to attract attention or to restore order in the classroom; and conduct that is established to be accidental.

- (f) **"WWC Act"** means the Child Protection (Working with Children) Act 2012 (NSW).
- (g) **"Working with Children Check Clearance"** means an authorisation from the Children's Guardian to engage in child related work in accordance with the WWC Act.

Umpire's Signature	Parent or Guardian's Signature
Print Name	Print Name
Date	



# IGSA Sport Umpire – Acceptance of Offer

Netball Umpire at \_\_\_\_ Please Print Clearly Name Venue I confirm that I have had the opportunity to consider and discuss the letter of offer of engagement dated 9 April 2025. I acknowledge that sporting activities are dangerous and may result in personal injury, illness, permanent disability or death and resultant economic loss or property damage. I am participating as an umpire voluntarily and at my own risk. I release IGSA from liability for any personal injury, disability, or loss or damage to property I suffer arising from my participation in the sporting activity as a referee. I confirm that (*please delete whichever is not applicable*) my qualification is: \_\_\_\_\_\_ and I am currently a member of \_\_\_\_\_\_ Umpires' Association or I currently hold no formal qualifications. I confirm that (*please delete whichever is not applicable*) I am under 18 and have completed Schedule 2 or I am over 18 and my Working with Children (WWC) number is: \_\_\_\_\_\_ I accept the offer of engagement on the conditions set out in the letter. Signature: \_\_\_\_\_ Date: \_\_\_\_\_ If under 18, a parent or guardian must also accept the offer: Parent / Guardian Signature: \_\_\_\_\_ Date: \_\_\_\_\_ Association of Heads of Independent Girls Schools' New South Wales Inc. Trading as Independent Girls' Schools (IGSA)

LGI 56 Delhi Rd North Ryde NSW 2113 https://igsa.nsw.edu.au/ 02 9888 9477

ABN 81 660 358 175



# Child -Safe Code of Conduct

All paid and unpaid staff and contractors, including volunteers, conveners and umpires of IGSA are responsible for the safety and wellbeing of children and young people who engage with IGSA. All paid and unpaid staff and contractors are expected to act in accordance with this Code of Conduct in their physical and online interactions with children and young people under the age of 18 years.

# They will:

- Act in accordance with IGSA's Code of Conduct policies and procedures at all times.
- Behave respectfully, courteously and ethically towards children and their families and towards other staff and contractors.
- Listen and respond to the views and concerns of children, particularly if they communicate (verbally or non-verbally) that they do not feel safe or well.
- Promote the human rights, safety and wellbeing of all children in IGSA.
- Demonstrate appropriate personal and professional boundaries.
- Consider and respect the diverse backgrounds and needs of children.
- Create an environment that promotes and enables children's participation and is welcoming, culturally safe and inclusive for all children and their families.
- Identify and mitigate risks to children's safety and wellbeing.
- Respond to any concerns or complaints of child harm or abuse promptly.
- Report all suspected or disclosed child harm or abuse as required by IGSA's policy.

# They will NOT:

- Engage in any unlawful activity with or in relation to a child.
- Engage in any activity that is likely to physically, sexually or emotionally harm a child.
- Unlawfully discriminate against any child or their family members.
- Be alone with a child unnecessarily.
- Arrange personal contact, including online contact, with children I am working with for a purpose unrelated to IGSA's activities.
- Disclose personal or sensitive information about a child, including images of a child, unless the child and their parent or legal guardian consent or unless I am required to do so by IGSA's policy and procedure on reporting.
- Use inappropriate language in the presence of children, or show or provide children with access to inappropriate images or material.
- Work with children while under the influence of alcohol or prohibited drugs.
- Ignore or disregard any suspected or disclosed child harm or abuse.

Association of Heads of Independent Girls Schools' New South Wales Inc. Trading as Independent Girls' Schools (IGSA) ABN 81 660 358 175



If they think this Code of Conduct has been breached by another person in IGSA they will:

- Act to prioritise the best interests of children.
- Take actions promptly to ensure that children are safe.
- Promptly report any concerns to IGSA's Executive Officer or another manager or leader in IGSA.
- Follow IGSA's policies and procedures for receiving and responding to complaints and concerns.

I agree to abide by this Child Safe Code of Conduct during my association with IGSA.

I understand that breaches of this Code of Conduct may lead to disciplinary action or termination of my contract with IGSA.

Signature

Full name

Date

Association of Heads of Independent Girls Schools' New South Wales Inc. Trading as Independent Girls' Schools (IGSA) ABN 81 660 358 175

LGI 56 Delhi Rd North Ryde NSW 2113 https://igsa.nsw.edu.au/ 02 9888 9477

# Statement by a Supplier

Complete this statement if you:

- are an individual or a business
- have supplied goods or services to another enterprise (the payer), and
- are not required to quote an Australia business number (ABN).

#### HOW TO COMPLETE THE STATEMENT

- Print clearly in BLOCK LETTERS using a black pen only.
- Use BLOCK LETTERS S M I T H S T
- Place 🗷 in ALL applicable boxes

# Please complete Sections A & B

#### Section A: Supplier details

1. Your name? (Please clearly print your name)

2. Your address? (Please clearly print your residential address)

Suburb/town	State/Territory Postcode
Your reason/s for not quoting an ABN? Pla	ce 🗷 in the appropriate box/es.
The payer is not making the payment in t course of carrying on an enterprise Australia.	
The supplier is an individual aged under years and the payment does not exceed \$350 week.	1 1 1
The payment does not exceed \$75, excludi any goods and services tax (GST).	
The supply that the payment relates to wholly input taxed.	is
The supply is made by an individual partnership without a reasonable expectation of profit or gain.	
The supplier is not entitled to an ABN as th are not carrying on an enterprise in Australi	
The whole of the payment is exempt income for the supplier.	

# Section B: Declaration Please note <u>YOU</u> must complete this section

Under pay as you go (PAYG) legislation and guidelines administered by the Australian Tax Office, the named supplier is not quoting an ABN for the current and future supply of goods or services for the reason or reasons indicated.

Name of supplier (or authorised person)

(Please clearly print your name)

Signature of supplier (or authorised person)

Daytime phone number

#### Penalties apply for deliberately making a false or misleading statement.

**Do not send this statement to the Tax Office.** Give the completed statement to any payer that you are supplying goods or services to. The payer must keep this document with other records relating to the supply for 5 years

Payers can check ABN records of suppliers by visiting **abr.business.gov.au** or phoning **13 72 26,** 24 hours a day, 7 days a week.

Date



# **Contractor Details Form**

IGSA will make payment for your services via Electronic Funds Transfer (EFT) to your nominated bank account. Payment **may take up to 4 weeks** after all paperwork including this form, the signed umpire cards and convener sheets have been received and reconciled.

Please complete this form (noting that it is your responsibility to provide us with all of your correct information) & return it by either via mail or email to <u>info@igsa.nsw.edu.au</u>.

Name	
Date of Birth	Gender
Contact Phone Number	
Residential Address	
Suburb	Postcode
Email	
Superannuation Fund	
Super Fund Member No.	

# BANK ACCOUNT INFORMATION (if not already provided this calendar year)

Please use bank & remittance email details previously provided this year (*tick box*)

Bank Account Holder	
Bank / Institution	
BSB (6 Digits)	Account No. (Max 9 Digits)

**NEXT OF KIN\*\*\*We are required to maintain a list of next of kin of all our independent contractors.** This is held in a secure location that only IGSA personnel are able to access. Please provide the following details:

Association of Heads of Independent Girls Schools' New South Wales Inc. Trading as Independent Girls' Schools (IGSA) ABN 81 660 358 175

Your Signature \_\_\_\_\_ Date \_\_\_\_\_

LGI 56 Delhi Rd North Ryde NSW 2113 https://igsa.nsw.edu.au/ 02 9888 9477

# Convener's Game Sheet Record

Please make sure you keep this sheet(s) up to date.

This sheet is a record for your payment; **without it, you and your umpires cannot be paid.** Please forward to our office at the intervals requested and once you have completed all your obligations as a convener (i.e. once your venue is no longer being used).

### Record how many matches were conducted at your venue each round in the table on your game sheet.

To avoid issues with payments, please be accurate & thorough.

More copies are available on the IGSA Sport website under Netball.

Please direct any umpires who have not received their paperwork to the website to download, complete and return to the IGSA Sport office or they can send an email to <u>info@igsa.nsw.edu.au</u> and we will forward a copy to them.

### PLEASE REMEMBER, IGSA Sport will pay;

- A maximum of 2 umpires for all completed or partially completed matches including forfeits occurring on the day.
- If there is only one umpire during the match, payment stays the same.
- For basketball and water polo, a maximum of 2 referees & 1 bench duty per match where considered necessary. Note bench duty will only be paid at multiple court / pool venues and must be separately identified on the convener's sheet and referees' cards.
  - > 1 court / pool venue maximum 0 bench duty payment
  - ➢ 2 court / pool venue − maximum 2 bench duty payments
  - > 3 court / pool venue maximum 3 bench duty payments
- Special exceptions may be approved by the IGSA Sport staff.

# However, if there is only one umpire during the match, payment stays the same.

# 2025 Term 2 IGSA Sport Netball Conveners Game Sheet – Rounds 1 - 4

At	(Insert Venue)
Convener's Name:	
Email Address:	
Contact Phone No:	

Have you completed the online conveners' seminar in 2025?

Round 1 Round 2 Round 3 Round 4 Office Use 3/05/2025 10/05/2025 17/05/2025 24/05/2025 Yes / No Yes / No Set Up / Pack Away Yes / No Yes / No If your venue was closed please indicate time of closure. If closed, did you HAVE TO attend venue or were you advised Yes / No Yes / No Yes / No Yes / No prior? Number of courts at your venue 1<sup>st</sup> match start time Last match finish time Please indicate the 8 am number of matches 9 am played or part played in each game slot 10 am (Includes forfeits on the dav) 11am Total number of matches played or part played at your venue

*Please note:* Umpire payments will not be processed until they can be reconciled to this game sheet.

**Record how many matches at your venue & which umpires officiated each round in the table below** (if you require more room, please use the extra table on the next page)

<b>Umpire</b> (Name)	<b>Round 1</b> 3/05/2025	<b>Round 2</b> 10/05/2025	<b>Round 3</b> 17/05/2025	<b>Round 4</b> 24/05/2025	Office Use

(Yes / No)

Conveners must **<u>complete and return</u>** the following forms.

- ✓ **Contract** Acceptance of Offer signed
- ✓ ATO Statement by a Supplier (*if not yet completed this calendar year*)
- ✓ Contractor Details form
- ✓ **Umpire cards** qualifications sighted, recorded & initialled by convener. The number of matches officiated by the umpire to be recorded on the back of the card each round and signed by the convener. Total number of matches to be countersigned by the umpire at the end of the season.

Your payment WILL NOT BE MADE until all forms and umpire cards have been received at our office.

Umpires must **<u>complete and return</u>** the following forms.

- ✓ **Contract** Acceptance of Offer signed
- ✓ ATO Statement by a Supplier (*if not yet completed this calendar year*)
- ✓ Contractor Details form
- ✓ **Umpire cards** umpires must confirm the total number of matches that they have officiated before the convener sends their cards to IGSA Sport.

The final umpires' payments will not be processed until they have been reconciled to your game sheet. Therefore, please ensure that you accurately and thoroughly record how many matches your umpires officiate each round as well as the number of matches held at your venue.

IGSA Sport will pay a maximum of 2 umpires for all completed or partially completed matches including forfeits occurring on the day. However, if **there is only one umpire during the match, payment stays the same** 

<b>Umpire</b> (Name)	<b>Round 1</b> 3/05/2025	<b>Round 2</b> 10/05/2025	<b>Round 3</b> 17/05/2025	<b>Round 4</b> 24/05/2025	Office Use
	-,,				

# 2025 Term 2 IGSA Sport Netball Conveners Game Sheet – Rounds 5 - 7

At	(Insert Venue)
Convener's Name:	
Email Address:	
Contact Phone No:	

		<b>Round 5</b> 31/05/2025	<b>Round 6</b> 14/06/2025	<b>Round 7</b> 21/06/2025	Office Use
Set Up / Pack Away		Yes / No	Yes / No	Yes / No	
If your venue was closed please indicate time of closure.					
If closed, did you HAVE TO attend venue or were you advised prior?		Yes / No	Yes / No	Yes / No	
Number of courts at your ve	nue				
1 <sup>st</sup> match start time	1 <sup>st</sup> match start time				
Last match finish time	Last match finish time				
Please indicate the number	8 am				
of matches played or part played in each game slot (Includes forfeits on the day)	9 am				
	10 am				
	11am				
Total number of matches played or part played at your venue					

*Please note:* Umpire payments will not be processed until they can be reconciled to this game sheet.

**Record how many matches at your venue & which umpires officiated each round in the table below** (if you require more room, please use the extra table on the next page)

Umpire (Name)	<b>Round 5</b> 31/05/2025	<b>Round 6</b> 14/06/2025	<b>Round 7</b> 21/06/2025	Office Use

Conveners must **<u>complete and return</u>** the following forms.

- ✓ **Contract** Acceptance of Offer signed
- ✓ ATO Statement by a Supplier (*if not yet completed this calendar year*)
- ✓ Contractor Details form
- ✓ **Umpire cards** qualifications sighted, recorded & initialled by convener. The number of matches officiated by the umpire to be recorded on the back of the card each round and signed by the convener. Total number of matches to be countersigned by the umpire at the end of the season.

Your payment **WILL NOT BE MADE** until all forms and umpire cards have been received at our office.

Umpires must **<u>complete and return</u>** the following forms.

- ✓ **Contract** Acceptance of Offer signed
- ✓ ATO Statement by a Supplier (*if not yet completed this calendar year*)
- ✓ Contractor Details form

The final umpires' payments will not be processed until they have been reconciled to your game sheet. Therefore, please ensure that you accurately and thoroughly record how many matches your umpires officiate each round as well as the number of matches held at your venue.

IGSA Sport will pay a maximum of 2 umpires for all completed or partially completed matches including forfeits occurring on the day. However, if **there is only one umpire during the match, payment stays the same** 

<b>Umpire</b> (Name)	Round 5	Round 6	Round 7	Office Use
ompire (Name)	31/05/2025	14/06/2025	21/06/2025	Office 0se